

FIA-F4 第7戦 決勝

2023 / 8 / 26 :

 SUZUKA CIRCUIT
Full Course 4-Wheels(5,807m)

個別ラップ表

Weather :Sunny
Track :Dry

No	2	Best Time	2'13.170	156.981 km/h
Name	仲尾 恵史/K.NAKAO	Total Time	32'27.469	11 Laps
Team	TCS AKILAND F110	Average Lap Time	2'55.738	
Type		Today's Rank	28 / 44	
		Today's Top Time	2'10.604	160.066 km/h

Lap	Passing Time	Lap Time	Sec1	Sec2	Sec3	Sec4	km/h
			46.043	28.999	1'09.515	45.523	151.972
1.	3'10.080						
2.	7'42.620	4'32.540 (10)	1'50.004	25.084	1'26.088	51.364	96.000
3.	11'17.412	3'34.792 (7)	54.058	38.310	1'20.094	42.330	113.342
4.	13'31.603	2'14.191 (4)	37.278	22.296	49.915	24.702	210.144
5.	16'00.427	2'28.824 (6)	36.884	23.003	58.204	30.733	140.544
6.	19'37.240	3'36.813 (8)	43.166	44.108	1'28.182	41.357	95.895
7.	21'51.113	2'13.873 (2)	37.217	22.562	49.479	24.615	210.647
8.	24'04.283	B 2'13.170 (1)	36.831	22.284	49.207	24.848	213.723
9.	26'18.243	2'13.960 (3)	36.971	22.488	49.378	25.123	210.144
10.	28'46.587	2'28.344 (5)	37.372	22.711	55.252	33.009	176.032
11.	32'27.469	3'40.882 (9)	39.521	41.414	1'30.013	49.934	114.524

FIA-F4 第7戦 決勝

2023 / 8 / 26 :

 SUZUKA CIRCUIT
Full Course 4-Wheels(5,807m)

個別ラップ表

Weather :Sunny
Track :Dry

No	5	Best Time	2'10.725	159.917 km/h
Name	三井 優介/Y.MITSUI	Total Time	32'03.240	11 Laps
Team	HFDP RACING TEAM	Average Lap Time	2'57.032	
Type		Today's Rank	3 / 44	
		Today's Top Time	2'10.604	160.066 km/h

Lap	Passing Time	Lap Time		Sec1	Sec2	Sec3	Sec4	km/h
				36.430	21.695	52.472	42.323	156.021
1.	2'32.920							
2.	7'08.472	4'35.552 (10)		1'31.362	42.722	1'34.290	47.178	83.261
3.	11'03.690	3'55.218 (8)		1'05.316	37.203	1'30.174	42.525	78.780
4.	13'14.753	2'11.063 (3)		36.626	21.527	48.739	24.171	208.646
5.	15'29.862	2'15.109 (5)		36.288	21.582	50.023	27.216	189.719
6.	19'25.720	3'55.858 (9)		53.562	41.657	1'37.138	43.501	78.710
7.	21'36.950	2'11.230 (4)		36.615	21.643	48.755	24.217	209.143
8.	23'47.697	2'10.747 (2)		36.348	21.630	48.606	24.163	209.143
9.	25'58.422	B 2'10.725 (1)		36.222	21.547	48.751	24.205	208.152
10.	28'14.641	2'16.219 (6)		36.349	21.567	49.033	29.270	208.646
11.	32'03.240	3'48.599 (7)		50.379	41.997	1'30.272	45.951	91.215

FIA-F4 第7戦 決勝

2023 / 8 / 26 :

 SUZUKA CIRCUIT
Full Course 4-Wheels(5,807m)

個別ラップ表

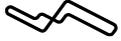
Weather :Sunny
Track :Dry

No	6	Best Time	2'10.604	160.066 km/h
Name	野村 勇斗/Y.NOMURA	Total Time	32'04.252	11 Laps
Team	HFDP RACING TEAM	Average Lap Time	2'57.016	
Type		Today's Rank	1 / 44	
		Today's Top Time	2'10.604	160.066 km/h

Lap	Passing Time	Lap Time	Sec1	Sec2	Sec3	Sec4	km/h
			37.295	22.647	53.050	41.097	144.236
1.	2'34.089						
2.	7'09.889	4'35.800 (10)	1'31.506	42.677	1'34.262	47.355	83.498
3.	11'04.222	3'54.333 (9)	1'04.822	37.442	1'29.588	42.481	79.493
4.	13'15.700	2'11.478 (3)	36.920	21.861	48.607	24.090	211.663
5.	15'32.315	2'16.615 (5)	36.376	21.751	50.601	27.887	195.635
6.	19'26.220	3'53.905 (8)	52.138	41.823	1'36.551	43.393	76.985
7.	21'37.774	2'11.554 (4)	36.908	21.909	48.671	24.066	212.174
8.	23'48.640	2'10.866 (2)	36.500	21.786	48.560	24.020	212.174
9.	25'59.244	B 2'10.604 (1)	36.348	21.744	48.524	23.988	212.688
10.	28'16.565	2'17.321 (6)	36.485	21.818	49.745	29.273	201.931
11.	32'04.252	3'47.687 (7)	49.525	42.054	1'30.355	45.753	92.756

FIA-F4 第7戦 決勝

2023 / 8 / 26 :

 SUZUKA CIRCUIT
Full Course 4-Wheels(5,807m)

個別ラップ表

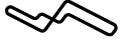
Weather :Sunny
Track :Dry

No	7	Best Time	2'11.635	158.812 km/h
Name	森山 冬星/T.MORIYAMA	Total Time	19'26.835	6 Laps
Team	HFDP RACING TEAM	Average Lap Time	3'22.254	
Type		Today's Rank	12 / 44	
		Today's Top Time	2'10.604	160.066 km/h

Lap	Passing Time	Lap Time	Sec1	Sec2	Sec3	Sec4	km/h
			37.835	22.845	53.006	41.876	142.597
1.	2'35.562						
2.	7'10.896	4'35.334 (5)	1'31.005	42.928	1'34.080	47.321	91.500
3.	11'04.866	3'53.970 (4)	1'04.634	37.345	1'29.453	42.538	78.639
4.	13'16.501	B 2'11.635 (1)	36.821	22.031	48.675	24.108	213.723
5.	15'33.556	2'17.055 (2)	36.639	21.702	50.763	27.951	189.310
6.	19'26.835	3'53.279 (3)	51.727	41.701	1'36.465	43.386	76.918

FIA-F4 第7戦 決勝

2023 / 8 / 26 :

 SUZUKA CIRCUIT
Full Course 4-Wheels(5,807m)

個別ラップ表

Weather :Sunny
Track :Dry

No	8	Best Time	2'13.629	156.442 km/h
Name	半田 昌宗/M.HANDA	Total Time	32'28.624	11 Laps
Team	SD-STYLE GMB F110	Average Lap Time	2'55.372	
Type		Today's Rank	32 / 44	
		Today's Top Time	2'10.604	160.066 km/h

Lap	Passing Time	Lap Time	Sec1	Sec2	Sec3	Sec4	km/h
			49.812	29.357	1'09.037	46.692	144.000
1.	3'14.898						
2.	7'48.141	4'33.243 (10)	1'54.576	24.980	1'21.406	52.281	92.952
3.	11'19.480	3'31.339 (7)	52.123	38.846	1'18.260	42.110	116.964
4.	13'35.698	2'16.218 (4)	37.016	22.782	50.183	26.237	212.174
5.	16'03.805	2'28.107 (5)	36.900	23.899	55.511	31.797	111.614
6.	19'38.642	3'34.837 (8)	42.304	43.566	1'27.817	41.150	92.561
7.	21'52.311	2'13.669 (3)	37.166	22.354	49.466	24.683	212.174
8.	24'05.940	B 2'13.629 (1)	37.029	22.334	49.543	24.723	212.174
9.	26'19.589	2'13.649 (2)	36.801	22.271	49.678	24.899	213.204
10.	28'47.749	2'28.160 (6)	36.892	22.236	56.046	32.986	165.424
11.	32'28.624	3'40.875 (9)	39.587	40.960	1'30.303	50.025	129.367

FIA-F4 第7戦 決勝

2023 / 8 / 26 :

 SUZUKA CIRCUIT
Full Course 4-Wheels(5,807m)

個別ラップ表

Weather :Sunny
Track :Dry

No	10	Best Time	2'13.675	156.388 km/h
Name	植田 正幸/M.UEDA	Total Time	32'38.561	11 Laps
Team	アキランド with Rn-sports	Average Lap Time	2'57.414	
Type		Today's Rank	33 / 44	
		Today's Top Time	2'10.604	160.066 km/h

Lap	Passing Time	Lap Time	Sec1	Sec2	Sec3	Sec4	km/h
			43.959	28.291	1'07.398	44.772	167.634
1.	3'04.420						
2.	7'38.687	4'34.267 (10)	1'49.378	25.824	1'26.790	52.275	106.991
3.	11'15.171	3'36.484 (7)	55.402	37.367	1'21.781	41.934	101.432
4.	13'29.482	2'14.311 (4)	37.537	22.335	49.525	24.914	210.647
5.	15'58.194	2'28.712 (5)	36.907	23.054	58.490	30.261	143.764
6.	19'35.226	3'37.032 (8)	42.510	45.099	1'28.737	40.686	89.633
7.	21'48.901	B 2'13.675 (1)	37.290	22.356	49.241	24.788	212.174
8.	24'03.172	2'14.271 (3)	36.981	22.824	49.811	24.655	210.144
9.	26'16.996	2'13.824 (2)	37.160	22.278	49.584	24.802	210.647
10.	28'48.620	2'31.624 (6)	36.962	22.496	55.200	36.966	168.276
		Pit					
11.	32'38.561	3'49.941 (9)	1'02.546	24.290	1'29.485	53.620	87.928

FIA-F4 第7戦 決勝

2023 / 8 / 26 :

 SUZUKA CIRCUIT
Full Course 4-Wheels(5,807m)

個別ラップ表

Weather :Sunny
Track :Dry

No	12	Best Time	2'10.901	159.702 km/h
Name	洞地 遼大/R.HORACHI	Total Time	32'05.052	11 Laps
Team	HIROTEX AKILAND F110	Average Lap Time	2'56.782	
Type		Today's Rank	6 / 44	
		Today's Top Time	2'10.604	160.066 km/h

Lap	Passing Time	Lap Time		Sec1	Sec2	Sec3	Sec4	km/h
				38.276	23.174	54.071	41.708	153.566
1.	2'37.229							
2.	7'12.651	4'35.422 (10)		1'30.674	42.905	1'34.383	47.460	79.710
3.	11'05.720	3'53.069 (9)		1'03.986	37.710	1'28.532	42.841	79.278
4.	13'18.227	2'12.507 (4)		36.796	21.989	49.049	24.673	212.174
5.	15'35.647	2'17.420 (6)		36.536	21.898	50.774	28.212	186.102
6.	19'27.324	3'51.677 (8)		50.471	42.193	1'35.646	43.367	79.350
7.	21'38.887	2'11.563 (3)		36.925	21.792	48.677	24.169	210.144
8.	23'49.802	2'10.915 (2)		36.593	21.680	48.544	24.098	209.642
9.	26'00.703	B 2'10.901 (1)		36.505	21.745	48.547	24.104	210.144
10.	28'17.326	2'16.623 (5)		36.514	21.813	49.260	29.036	203.333
11.	32'05.052	3'47.726 (7)		49.097	42.236	1'30.279	46.114	91.215

FIA-F4 第7戦 決勝

2023 / 8 / 26 :

 SUZUKA CIRCUIT
Full Course 4-Wheels(5,807m)

個別ラップ表

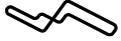
Weather :Sunny
Track :Dry

No	14	Best Time	2'12.133	158.213 km/h
Name	田上 蒼竜/S.TAGAMI	Total Time	32'13.968	11 Laps
Team	ガレージ ENZO ZAP F110	Average Lap Time	2'56.234	
Type		Today's Rank	19 / 44	
		Today's Top Time	2'10.604	160.066 km/h

Lap	Passing Time	Lap Time	Sec1	Sec2	Sec3	Sec4	km/h
			41.072	25.355	1'02.374	42.824	184.151
1.	2'51.625						
2.	7'24.420	4'32.795 (10)	1'35.609	34.607	1'33.063	49.516	87.577
3.	11'10.519	3'46.099 (9)	1'01.725	37.076	1'24.616	42.682	87.056
4.	13'22.772	2'12.253 (2)	36.722	21.956	49.042	24.533	212.688
5.	15'44.795	2'22.023 (6)	36.699	21.916	54.945	28.463	157.419
6.	19'30.682	3'45.887 (8)	47.601	44.213	1'31.568	42.505	77.666
7.	21'44.524	2'13.842 (3)	37.165	22.857	49.387	24.433	213.204
8.	23'56.657	B 2'12.133 (1)	36.945	21.946	49.117	24.125	212.174
9.	26'10.634	2'13.977 (4)	36.646	21.946	49.229	26.156	210.144
10.	28'29.463	2'18.829 (5)	36.687	21.879	51.104	29.159	193.907
11.	32'13.968	3'44.505 (7)	43.609	43.888	1'29.982	47.026	85.034

FIA-F4 第7戦 決勝

2023 / 8 / 26 :

 SUZUKA CIRCUIT
Full Course 4-Wheels(5,807m)

個別ラップ表

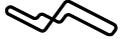
Weather :Sunny
Track :Dry

No	15	Best Time	2'12.276	158.042 km/h
Name	渡部 智仁/T.WATABE	Total Time	32'15.557	11 Laps
Team	Media Do YBS 影山 F110	Average Lap Time	2'56.247	
Type		Today's Rank	20 / 44	
		Today's Top Time	2'10.604	160.066 km/h

Lap	Passing Time	Lap Time	Sec1	Sec2	Sec3	Sec4	km/h
			41.322	25.587	1'02.635	43.535	165.113
1.	2'53.079						
2.	7'25.363	4'32.284 (10)	1'36.067	33.965	1'33.013	49.239	87.928
3.	11'10.905	3'45.542 (9)	1'01.525	36.827	1'24.872	42.318	88.907
4.	13'23.181	B 2'12.276 (1)	36.788	22.118	48.978	24.392	214.244
5.	15'46.912	2'23.731 (6)	37.048	22.297	55.202	29.184	173.597
6.	19'31.622	3'44.710 (8)	47.106	44.648	1'30.662	42.294	87.665
7.	21'45.420	2'13.798 (4)	36.948	22.840	49.181	24.829	217.965
8.	23'58.335	2'12.915 (2)	37.615	22.114	49.027	24.159	213.723
9.	26'11.317	2'12.982 (3)	36.889	21.959	48.990	25.144	214.768
10.	28'32.058	2'20.741 (5)	36.977	22.278	51.717	29.769	201.007
11.	32'15.557	3'43.499 (7)	42.234	44.337	1'29.939	46.989	89.268

FIA-F4 第7戦 決勝

2023 / 8 / 26 :

 SUZUKA CIRCUIT
Full Course 4-Wheels(5,807m)

個別ラップ表

Weather :Sunny
Track :Dry

No	18	Best Time	2'18.391	151.059 km/h
Name	塚本 法生/N.TSUKAMOTO	Total Time	32'34.260	11 Laps
Team	フィールド* AKILAND F110	Average Lap Time	2'55.589	
Type		Today's Rank	34 / 44	
		Today's Top Time	2'10.604	160.066 km/h

Lap	Passing Time	Lap Time	Sec1	Sec2	Sec3	Sec4	km/h
			54.100	28.466	1'07.862	47.937	158.556
1.	3'18.365						
2.	7'51.498	4'33.133 (10)	1'55.841	26.701	1'17.375	53.216	88.016
3.	11'22.412	3'30.914 (7)	51.406	38.857	1'16.836	43.815	119.673
4.	13'43.003	2'20.591 (3)	40.001	23.927	50.584	26.079	206.682
5.	16'05.820	2'22.817 (6)	38.818	23.809	50.942	29.248	206.682
6.	19'41.172	3'35.352 (9)	42.231	43.509	1'28.204	41.408	94.047
7.	22'01.989	2'20.817 (4)	40.393	24.009	50.723	25.692	206.197
8.	24'20.380	B 2'18.391 (1)	38.686	23.620	50.461	25.624	206.682
9.	26'39.227	2'18.847 (2)	38.871	23.611	50.368	25.997	206.197
10.	29'01.306	2'22.079 (5)	38.769	23.759	50.809	28.742	204.755
11.	32'34.260	3'32.954 (8)	39.025	32.237	1'29.765	51.927	97.817

FIA-F4 第7戦 決勝

2023 / 8 / 26 :

 SUZUKA CIRCUIT
Full Course 4-Wheels(5,807m)

個別ラップ表

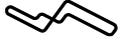
Weather :Sunny
Track :Dry

No	21	Best Time	2'13.396	156.715 km/h
Name	小嶋 禎一/T.KOJIMA	Total Time	32'29.827	11 Laps
Team	Classic Car.jp Eagle	Average Lap Time	2'55.811	
Type		Today's Rank	29 / 44	
		Today's Top Time	2'10.604	160.066 km/h

Lap	Passing Time	Lap Time		Sec1	Sec2	Sec3	Sec4	km/h
				47.402	29.476	1'08.748	46.086	146.156
1.	3'11.712							
2.	7'44.993	4'33.281 (10)	1'52.469	26.488	1'22.507	51.817	84.543	
3.	11'17.926	3'32.933 (7)	52.935	38.515	1'19.093	42.390	113.635	
4.	13'34.565	2'16.639 (4)	37.860	22.907	50.214	25.658	211.154	
5.	16'02.601	2'28.036 (5)	37.865	23.097	55.273	31.801	121.494	
6.	19'37.903	3'35.302 (8)	42.776	43.357	1'27.833	41.336	97.168	
7.	21'51.998	2'14.095 (3)	37.510	22.482	49.506	24.597	208.646	
8.	24'05.394	B 2'13.396 (1)	37.122	22.290	49.456	24.528	208.646	
9.	26'18.989	2'13.595 (2)	37.069	22.367	49.612	24.547	209.143	
10.	28'48.489	2'29.500 (6)	37.068	22.438	57.106	32.888	176.386	
11.	32'29.827	3'41.338 (9)	40.161	41.340	1'30.253	49.584	106.087	

FIA-F4 第7戦 決勝

2023 / 8 / 26 :

 SUZUKA CIRCUIT
Full Course 4-Wheels(5,807m)

個別ラップ表

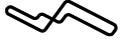
Weather :Sunny
Track :Dry

No	22	Best Time	2'11.860	158.541 km/h
Name	藤原 優汰/Y.FUJIWARA	Total Time	32'11.718	11 Laps
Team	藤原オート AKILAND F110	Average Lap Time	2'56.383	
Type		Today's Rank	13 / 44	
		Today's Top Time	2'10.604	160.066 km/h

Lap	Passing Time	Lap Time	Sec1	Sec2	Sec3	Sec4	km/h
			40.669	24.893	59.272	43.046	178.174
1.	2'47.880						
2.	7'22.005	4'34.125 (10)	1'35.210	36.195	1'33.206	49.514	90.744
3.	11'09.649	3'47.644 (8)	1'02.551	37.174	1'24.885	43.034	78.219
4.	13'21.931	2'12.282 (2)	36.844	22.021	48.976	24.441	214.244
5.	15'41.205	2'19.274 (6)	36.440	21.846	52.582	28.406	164.187
6.	19'29.651	3'48.446 (9)	49.116	44.002	1'32.602	42.726	80.513
7.	21'43.618	2'13.967 (4)	37.519	22.794	49.248	24.406	215.823
8.	23'55.478	B 2'11.860 (1)	36.947	21.939	48.745	24.229	215.294
9.	26'08.936	2'13.458 (3)	36.636	22.551	48.839	25.432	214.768
10.	28'24.473	2'15.537 (5)	36.671	21.837	49.064	27.965	211.154
11.	32'11.718	3'47.245 (7)	46.341	44.243	1'29.764	46.897	92.952

FIA-F4 第7戦 決勝

2023 / 8 / 26 :

 **SUZUKA CIRCUIT**
Full Course 4-Wheels(5,807m)

個別ラップ表

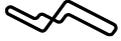
Weather :Sunny
Track :Dry

No	23	Best Time	2'19.869	149.463 km/h
Name	YUGO	Total Time	32'35.514	11 Laps
Team	S2R Racing	Average Lap Time	2'55.911	
Type		Today's Rank	35 / 44	
		Today's Top Time	2'10.604	160.066 km/h

Lap	Passing Time	Lap Time	Sec1	Sec2	Sec3	Sec4	km/h
			51.329	30.310	1'08.311	46.445	155.745
1.	3'16.395						
2.	7'50.668	4'34.273 (10)	1'56.481	27.428	1'17.128	53.236	83.340
3.	11'22.044	3'31.376 (8)	51.403	39.270	1'16.736	43.967	109.800
4.	13'46.088	2'24.044 (5)	40.207	25.164	51.654	27.019	203.805
5.	16'10.573	2'24.485 (6)	40.042	24.593	51.734	28.116	203.333
6.	19'43.299	3'32.726 (9)	40.210	42.727	1'27.413	42.376	95.478
7.	22'04.367	2'21.068 (3)	40.078	23.968	50.904	26.118	205.714
8.	24'24.236	B 2'19.869 (1)	39.378	23.490	50.990	26.011	205.234
9.	26'44.593	2'20.357 (2)	39.051	23.487	50.774	27.045	205.714
10.	29'07.482	2'22.889 (4)	38.859	24.061	51.508	28.461	204.755
11.	32'35.514	3'28.032 (7)	38.988	27.588	1'29.510	51.946	94.655

FIA-F4 第7戦 決勝

2023 / 8 / 26 :

 SUZUKA CIRCUIT
Full Course 4-Wheels(5,807m)

個別ラップ表

Weather :Sunny
Track :Dry

No	26	Best Time	3'35.073	97.200 km/h
Name	山崎 令二郎/R.YAMAZAKI	Total Time	11'16.962	3 Laps
Team	Media Do 影山 F110	Average Lap Time	4'04.491	
Type		Today's Rank	36 / 44	
		Today's Top Time	2'10.604	160.066 km/h

Lap	Passing Time	Lap Time	Sec1	Sec2	Sec3	Sec4	km/h
			45.527	28.437	1'09.691	44.325	162.968
1.	3'07.980						
		4'33.909 (2)	1'48.819	26.881	1'26.505	51.704	97.168
2.	7'41.889						
		B 3'35.073 (1)	53.942	38.475	1'20.341	42.315	103.953
3.	11'16.962						

FIA-F4 第7戦 決勝

2023 / 8 / 26 :

 SUZUKA CIRCUIT
Full Course 4-Wheels(5,807m)

個別ラップ表

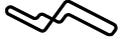
Weather :Sunny
Track :Dry

No	28	Best Time	2'12.780	157.442 km/h
Name	中村 賢明/Y.NAKAMURA	Total Time	32'23.526	11 Laps
Team	トムス フォーミュラレッジ F110	Average Lap Time	2'56.364	
Type		Today's Rank	25 / 44	
		Today's Top Time	2'10.604	160.066 km/h

Lap	Passing Time	Lap Time	Sec1	Sec2	Sec3	Sec4	km/h
			43.050	26.776	1'05.114	44.942	176.032
1.	2'59.882						
2.	7'33.456	4'33.574 (10)	1'42.411	26.487	1'32.744	51.932	103.953
3.	11'13.450	3'39.994 (7)	57.554	37.739	1'22.619	42.082	100.619
4.	13'26.230	B 2'12.780 (1)	36.735	22.103	49.446	24.496	207.170
5.	15'52.961	2'26.731 (5)	36.564	22.348	58.596	29.223	151.972
6.	19'33.628	3'40.667 (8)	44.627	45.576	1'29.553	40.911	90.463
7.	21'47.941	2'14.313 (4)	36.775	22.451	49.815	25.272	210.647
8.	24'00.961	2'13.020 (3)	36.962	22.375	49.291	24.392	211.663
9.	26'13.868	2'12.907 (2)	36.776	22.204	49.144	24.783	213.723
10.	28'41.450	2'27.582 (6)	36.815	22.249	56.258	32.260	184.151
11.	32'23.526	3'42.076 (9)	39.434	43.219	1'30.199	49.224	96.527

FIA-F4 第7戦 決勝

2023 / 8 / 26 :

 SUZUKA CIRCUIT
Full Course 4-Wheels(5,807m)

個別ラップ表

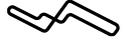
Weather :Sunny
Track :Dry

No	30	Best Time	2'13.023	157.155 km/h
Name	DRAGON	Total Time	32'32.423	11 Laps
Team	B-MAX TEAM DRAGON	Average Lap Time	2'55.961	
Type		Today's Rank	27 / 44	
		Today's Top Time	2'10.604	160.066 km/h

Lap	Passing Time	Lap Time	Sec1	Sec2	Sec3	Sec4	km/h
			47.818	29.461	1'08.982	46.552	149.642
1.	3'12.813						
2.	7'46.268	4'33.455 (10)	1'54.456	25.176	1'22.134	51.689	87.056
3.	11'18.494	3'32.226 (7)	52.516	38.817	1'18.791	42.102	111.331
4.	13'36.048	2'17.554 (4)	37.562	22.984	50.219	26.789	213.204
5.	16'04.542	2'28.494 (5)	37.165	23.985	55.397	31.947	107.647
6.	19'39.275	3'34.733 (8)	42.160	43.631	1'27.699	41.243	96.527
7.	21'53.752	2'14.477 (3)	37.947	22.614	49.188	24.728	211.154
8.	24'06.775	B 2'13.023 (1)	37.025	22.442	49.158	24.398	212.174
9.	26'20.136	2'13.361 (2)	36.928	22.304	49.075	25.054	215.294
10.	28'49.395	2'29.259 (6)	36.985	22.385	56.965	32.924	171.563
11.	32'32.423	3'43.028 (9)	40.363	41.146	1'30.078	51.441	103.220

FIA-F4 第7戦 決勝

2023 / 8 / 26 :

 SUZUKA CIRCUIT
Full Course 4-Wheels(5,807m)

個別ラップ表

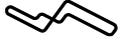
Weather :Sunny
Track :Dry

No	31	Best Time	2'10.850	159.765 km/h
Name	平安山 良馬/R.HENZAN	Total Time	32'07.271	11 Laps
Team	ATEAM Buzz Racing	Average Lap Time	2'56.676	
Type		Today's Rank	4 / 44	
		Today's Top Time	2'10.604	160.066 km/h

Lap	Passing Time	Lap Time	Sec1	Sec2	Sec3	Sec4	km/h
			38.960	23.662	55.716	42.165	155.194
1.	2'40.503						
2.	7'14.978	4'34.475 (10)	1'29.723	42.751	1'34.207	47.794	84.706
3.	11'06.777	3'51.799 (9)	1'03.879	37.497	1'27.800	42.623	78.851
4.	13'19.637	2'12.860 (4)	36.864	22.002	49.588	24.406	212.174
5.	15'38.891	2'19.254 (6)	36.597	21.969	52.030	28.658	181.113
6.	19'28.322	3'49.431 (8)	49.310	43.104	1'34.316	42.701	78.429
7.	21'40.618	2'12.296 (3)	37.179	22.029	48.817	24.271	213.723
8.	23'52.104	2'11.486 (2)	36.557	21.921	48.800	24.208	214.768
9.	26'02.954	B 2'10.850 (1)	36.342	21.674	48.757	24.077	210.144
10.	28'20.327	2'17.373 (5)	36.444	21.788	49.901	29.240	190.542
11.	32'07.271	3'46.944 (7)	47.786	42.670	1'29.849	46.639	92.658

FIA-F4 第7戦 決勝

2023 / 8 / 26 :

 SUZUKA CIRCUIT
Full Course 4-Wheels(5,807m)

個別ラップ表

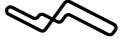
Weather :Sunny
Track :Dry

No	34	Best Time	2'11.924	158.464 km/h
Name	清水 啓伸/H.SHIMIZU	Total Time	32'12.965	11 Laps
Team	Drago CORSE F110	Average Lap Time	2'56.296	
Type		Today's Rank	15 / 44	
		Today's Top Time	2'10.604	160.066 km/h

Lap	Passing Time	Lap Time	Sec1	Sec2	Sec3	Sec4	km/h
			40.825	25.150	1'01.507	42.522	198.284
1.	2'50.004						
2.	7'23.439	4'33.435 (10)	1'36.040	34.461	1'33.225	49.709	85.865
3.	11'10.090	3'46.651 (9)	1'01.941	37.164	1'24.716	42.830	82.712
4.	13'22.621	2'12.531 (2)	36.740	22.040	48.830	24.921	216.889
5.	15'44.280	2'21.659 (6)	36.586	21.913	54.414	28.746	167.634
6.	19'30.316	3'46.036 (7)	47.483	44.345	1'31.747	42.461	82.170
7.	21'44.198	2'13.882 (4)	37.240	22.893	49.186	24.563	216.355
8.	23'56.122	B 2'11.924 (1)	36.917	21.977	48.800	24.230	216.355
9.	26'09.778	2'13.656 (3)	36.585	22.238	48.823	26.010	216.889
10.	28'26.875	2'17.097 (5)	36.681	21.885	50.291	28.240	200.548
11.	32'12.965	3'46.090 (8)	44.615	44.317	1'29.720	47.438	90.932

FIA-F4 第7戦 決勝

2023 / 8 / 26 :

 SUZUKA CIRCUIT
Full Course 4-Wheels(5,807m)

個別ラップ表

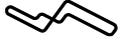
Weather :Sunny
Track :Dry

No	35	Best Time	2'10.706	159.941 km/h
Name	中村 仁/J.NAKAMURA	Total Time	32'03.703	11 Laps
Team	TGR-DC RS トムススピリット F4	Average Lap Time	2'57.034	
Type		Today's Rank	2 / 44	
		Today's Top Time	2'10.604	160.066 km/h

Lap	Passing Time	Lap Time	Sec1	Sec2	Sec3	Sec4	km/h
			37.012	21.844	52.910	41.597	151.710
1.	2'33.363						
2.	7'09.167	4'35.804 (10)	1'31.363	42.787	1'34.278	47.376	85.531
3.	11'03.927	3'54.760 (8)	1'04.980	37.184	1'30.065	42.531	79.421
4.	13'15.147	2'11.220 (3)	36.850	21.727	48.574	24.069	210.647
5.	15'30.923	2'15.776 (5)	36.382	21.714	50.160	27.520	190.130
6.	19'26.066	3'55.143 (9)	52.960	41.627	1'37.000	43.556	77.597
7.	21'37.375	2'11.309 (4)	36.727	21.825	48.739	24.018	211.663
8.	23'48.081	B 2'10.706 (1)	36.427	21.689	48.497	24.093	212.174
9.	25'58.900	2'10.819 (2)	36.393	21.579	48.751	24.096	211.663
10.	28'15.886	2'16.986 (6)	36.423	21.671	49.076	29.816	207.170
11.	32'03.703	3'47.817 (7)	49.669	42.118	1'30.144	45.886	93.546

FIA-F4 第7戦 決勝

2023 / 8 / 26 :

 SUZUKA CIRCUIT
Full Course 4-Wheels(5,807m)

個別ラップ表

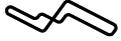
Weather :Sunny
Track :Dry

No	36	Best Time	2'11.601	158.853 km/h
Name	小林 利徳斗/R.KOBAYASHI	Total Time	32'13.586	11 Laps
Team	TGR-DC RS トムススピリット F4	Average Lap Time	2'57.883	
Type		Today's Rank	10 / 44	
		Today's Top Time	2'10.604	160.066 km/h

Lap	Passing Time	Lap Time	Sec1	Sec2	Sec3	Sec4	km/h
			37.606	22.573	52.991	41.578	142.366
1.	2'34.748						
2.	7'10.386	4'35.638 (10)	1'31.458	42.568	1'34.198	47.414	84.057
3.	11'04.566	3'54.180 (9)	1'04.815	37.273	1'29.551	42.541	78.499
4.	13'16.167	B 2'11.601 (1)	36.887	21.986	48.726	24.002	212.174
5.	15'33.049	2'16.882 (4)	36.474	21.743	50.438	28.227	191.373
6.	19'26.646	3'53.597 (8)	51.816	41.784	1'36.523	43.474	76.850
7.	21'44.995	2'18.349 (6)	39.078	22.168	48.647	28.456	215.294
8.	23'57.324	2'12.329 (2)	37.513	21.788	48.692	24.336	214.244
9.	26'10.145	2'12.821 (3)	36.550	21.844	48.771	25.656	213.204
10.	28'27.917	2'17.772 (5)	36.545	21.935	50.373	28.919	189.310
11.	32'13.586	3'45.669 (7)	44.240	44.091	1'29.937	47.401	88.997

FIA-F4 第7戦 決勝

2023 / 8 / 26 :

 SUZUKA CIRCUIT
Full Course 4-Wheels(5,807m)

個別ラップ表


Weather :Sunny
Track :Dry

No	37	Best Time	2'11.035	159.539 km/h
Name	佐野 雄城/Y.SANO	Total Time	32'06.609	11 Laps
Team	TGR-DC RS フィールド F4	Average Lap Time	2'56.833	
Type		Today's Rank	7 / 44	
		Today's Top Time	2'10.604	160.066 km/h

Lap	Passing Time	Lap Time	Sec1	Sec2	Sec3	Sec4	km/h
			38.565	23.293	55.265	41.154	157.986
1.	2'38.277						
2.	7'13.495	4'35.218 (10)	1'30.202	43.122	1'34.184	47.710	79.493
3.	11'06.108	3'52.613 (9)	1'03.621	37.736	1'28.414	42.842	78.569
4.	13'18.461	2'12.353 (4)	36.837	21.929	49.022	24.565	211.663
5.	15'36.238	2'17.777 (5)	36.758	21.958	51.111	27.950	178.174
6.	19'27.684	3'51.446 (8)	50.347	42.289	1'35.561	43.249	78.429
7.	21'39.890	2'12.206 (3)	37.177	21.975	48.847	24.207	211.154
8.	23'51.117	2'11.227 (2)	36.486	21.787	48.810	24.144	209.642
9.	26'02.152	B 2'11.035 (1)	36.507	21.760	48.676	24.092	210.144
10.	28'20.019	2'17.867 (6)	36.510	21.774	49.844	29.739	198.284
11.	32'06.609	3'46.590 (7)	47.774	42.308	1'30.007	46.501	94.047

FIA-F4 第7戦 決勝

2023 / 8 / 26 :

 SUZUKA CIRCUIT
Full Course 4-Wheels(5,807m)

個別ラップ表


Weather :Sunny
Track :Dry

No	38	Best Time	2'11.868	158.531 km/h
Name	奥本 隼士/S.OKUMOTO	Total Time	32'15.239	11 Laps
Team	TGR-DC RS フィールド F4	Average Lap Time	2'57.095	
Type		Today's Rank	14 / 44	
		Today's Top Time	2'10.604	160.066 km/h

Lap	Passing Time	Lap Time	Sec1	Sec2	Sec3	Sec4	km/h
			39.957	24.239	57.945	42.140	166.049
1.	2'44.281						
2.	7'18.687	4'34.406 (10)	1'32.249	40.191	1'33.177	48.789	84.380
3.	11'08.448	3'49.761 (9)	1'03.531	37.186	1'26.346	42.698	74.441
4.	13'21.092	2'12.644 (2)	36.819	22.145	49.005	24.675	214.768
5.	15'40.930	2'19.838 (5)	36.498	22.003	52.729	28.608	167.314
6.	19'29.226	3'48.296 (8)	48.785	43.990	1'32.957	42.564	78.219
7.	21'43.299	2'14.073 (3)	37.766	22.788	49.165	24.354	212.174
8.	23'55.167	B 2'11.868 (1)	36.965	21.929	48.758	24.216	213.723
9.	26'11.042	2'15.875 (4)	36.598	21.952	48.755	28.570	214.768
10.	28'31.250	2'20.208 (6)	36.877	22.085	51.368	29.878	198.284
11.	32'15.239	3'43.989 (7)	42.433	43.827	1'29.924	47.805	85.949

FIA-F4 第7戦 決勝

2023 / 8 / 26 :

 SUZUKA CIRCUIT
Full Course 4-Wheels(5,807m)

個別ラップ表


Weather :Sunny
Track :Dry

No	41	Best Time	2'12.647	157.600 km/h
Name	井本 大雅/T.IMOTO	Total Time	32'19.610	11 Laps
Team	ATEAM Buzz Racing	Average Lap Time	2'56.279	
Type		Today's Rank	24 / 44	
		Today's Top Time	2'10.604	160.066 km/h

Lap	Passing Time	Lap Time	Sec1	Sec2	Sec3	Sec4	km/h
			41.915	26.787	1'04.044	44.074	190.542
1.	2'56.820						
2.	7'30.342	4'33.522 (10)	1'40.987	28.566	1'32.732	51.237	97.926
3.	11'12.313	3'41.971 (7)	59.138	36.835	1'23.729	42.269	94.860
4.	13'24.960	B 2'12.647 (1)	36.703	22.227	49.263	24.454	209.642
5.	15'50.221	2'25.261 (6)	36.516	22.417	56.870	29.458	178.900
6.	19'32.760	3'42.539 (9)	46.207	44.541	1'30.195	41.596	88.638
7.	21'46.700	2'13.940 (4)	36.844	22.562	49.930	24.604	210.144
8.	23'59.729	2'13.029 (3)	37.029	22.427	49.138	24.435	212.688
9.	26'12.505	2'12.776 (2)	36.760	22.249	49.047	24.720	210.647
10.	28'37.622	2'25.117 (5)	36.971	22.297	54.332	31.517	184.926
11.	32'19.610	3'41.988 (8)	39.948	43.995	1'30.384	47.661	88.727

FIA-F4 第7戦 決勝

2023 / 8 / 26 :

 SUZUKA CIRCUIT
Full Course 4-Wheels(5,807m)

個別ラップ表

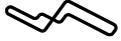
Weather :Sunny
Track :Dry

No	45	Best Time	2'10.897	159.707 km/h
Name	大宮 賢人/K.OMIYA	Total Time	32'05.836	11 Laps
Team	PONOS F110	Average Lap Time	2'56.925	
Type		Today's Rank	5 / 44	
		Today's Top Time	2'10.604	160.066 km/h

Lap	Passing Time	Lap Time	Sec1	Sec2	Sec3	Sec4	km/h
			38.035	23.052	53.496	42.001	147.879
1.	2'36.584						
2.	7'11.893	4'35.309 (10)	1'30.586	42.996	1'34.270	47.457	83.419
3.	11'05.167	3'53.274 (9)	1'04.210	37.702	1'28.850	42.512	78.780
4.	13'17.476	2'12.309 (4)	36.812	22.054	49.242	24.201	209.642
5.	15'34.517	2'17.041 (6)	36.443	21.728	51.108	27.762	182.241
6.	19'27.218	3'52.701 (8)	51.280	41.843	1'36.063	43.515	78.851
7.	21'39.440	2'12.222 (3)	37.372	21.855	48.831	24.164	211.663
8.	23'50.337	B 2'10.897 (1)	36.424	21.716	48.688	24.069	212.174
9.	26'01.389	2'11.052 (2)	36.465	21.736	48.730	24.121	210.647
10.	28'18.163	2'16.774 (5)	36.590	21.746	49.574	28.864	189.310
11.	32'05.836	3'47.673 (7)	48.615	42.440	1'30.400	46.218	96.634

FIA-F4 第7戦 決勝

2023 / 8 / 26 :

 SUZUKA CIRCUIT
Full Course 4-Wheels(5,807m)

個別ラップ表

Weather :Sunny
Track :Dry

No	46	Best Time	2'12.031	158.336 km/h
Name	徳升 広平/K.TOKUMASU	Total Time	32'10.880	11 Laps
Team	フジタ薬局アホロ電工M.T	Average Lap Time	2'56.371	
Type		Today's Rank	16 / 44	
		Today's Top Time	2'10.604	160.066 km/h

Lap	Passing Time	Lap Time	Sec1	Sec2	Sec3	Sec4	km/h
			40.596	24.509	59.227	42.835	171.563
1.	2'47.167						
2.	7'21.611	4'34.444 (10)	1'34.442	36.880	1'33.250	49.872	86.542
3.	11'09.212	3'47.601 (9)	1'02.247	37.236	1'25.306	42.812	75.986
4.	13'22.269	2'13.057 (3)	36.993	22.031	48.885	25.148	212.174
5.	15'42.663	2'20.394 (6)	36.544	21.814	52.871	29.165	164.187
6.	19'29.925	3'47.262 (8)	48.381	43.971	1'32.146	42.764	79.064
7.	21'43.785	2'13.860 (4)	37.450	22.843	49.099	24.468	216.889
8.	23'55.816	B 2'12.031 (1)	37.081	21.950	48.744	24.256	215.294
9.	26'08.354	2'12.538 (2)	36.533	22.003	48.907	25.095	211.154
10.	28'24.064	2'15.710 (5)	36.593	21.765	49.072	28.280	193.907
11.	32'10.880	3'46.816 (7)	46.273	44.169	1'29.657	46.717	89.541

FIA-F4 第7戦 決勝

2023 / 8 / 26 :

 SUZUKA CIRCUIT
Full Course 4-Wheels(5,807m)

個別ラップ表

Weather :Sunny
Track :Dry

No	48	Best Time	2'12.420	157.870 km/h
Name	堀尾 風允/F.HORIO	Total Time	32'20.975	11 Laps
Team	MOST-HM Racing F4	Average Lap Time	2'56.249	
Type		Today's Rank	22 / 44	
		Today's Top Time	2'10.604	160.066 km/h

Lap	Passing Time	Lap Time	Sec1	Sec2	Sec3	Sec4	km/h
			42.782	26.419	1'04.840	44.443	163.271
1.	2'58.484						
2.	7'32.104	4'33.620 (10)	1'42.594	26.786	1'32.496	51.744	109.390
3.	11'12.924	3'40.820 (7)	58.180	37.684	1'22.835	42.121	95.271
4.	13'25.344	B 2'12.420 (1)	36.624	22.030	49.215	24.551	211.154
5.	15'52.007	2'26.663 (6)	36.568	22.445	58.248	29.402	156.299
6.	19'33.220	3'41.213 (8)	45.072	45.331	1'29.895	40.915	91.787
7.	21'46.996	2'13.776 (4)	36.823	22.332	49.829	24.792	215.294
8.	24'00.121	2'13.125 (3)	36.960	22.464	49.180	24.521	212.688
9.	26'13.057	2'12.936 (2)	36.722	22.314	49.220	24.680	210.647
10.	28'39.259	2'26.202 (5)	36.734	22.337	55.164	31.967	186.497
11.	32'20.975	3'41.716 (9)	40.056	43.502	1'29.874	48.284	90.092

FIA-F4 第7戦 決勝

2023 / 8 / 26 :

 SUZUKA CIRCUIT
Full Course 4-Wheels(5,807m)

個別ラップ表

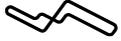
Weather :Sunny
Track :Dry

No	49	Best Time	2'12.131	158.216 km/h
Name	上野 大哲/D.UENO	Total Time	32'16.890	11 Laps
Team	恒志堂レーシング・EAGLE	Average Lap Time	2'56.255	
Type		Today's Rank	18 / 44	
		Today's Top Time	2'10.604	160.066 km/h

Lap	Passing Time	Lap Time	Sec1	Sec2	Sec3	Sec4	km/h
			41.543	25.843	1'02.895	44.058	178.537
1.	2'54.339						
2.	7'26.322	4'31.983 (10)	1'36.667	33.413	1'32.552	49.351	85.364
3.	11'11.503	3'45.181 (9)	1'01.592	36.602	1'24.471	42.516	90.932
4.	13'23.634	B 2'12.131 (1)	36.708	21.885	49.133	24.405	211.154
5.	15'47.871	2'24.237 (6)	36.853	22.408	55.572	29.404	182.620
6.	19'31.948	3'44.077 (8)	46.757	44.856	1'30.267	42.197	91.979
7.	21'45.640	2'13.692 (4)	36.996	22.739	49.205	24.752	213.723
8.	23'58.790	2'13.150 (3)	37.617	22.219	48.933	24.381	214.244
9.	26'11.572	2'12.782 (2)	36.821	21.903	49.128	24.930	213.723
10.	28'33.289	2'21.717 (5)	37.098	22.157	52.161	30.301	199.636
11.	32'16.890	3'43.601 (7)	41.548	44.396	1'29.983	47.674	92.561

FIA-F4 第7戦 決勝

2023 / 8 / 26 :

 SUZUKA CIRCUIT
Full Course 4-Wheels(5,807m)

個別ラップ表

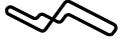
Weather :Sunny
Track :Dry

No	62	Best Time	2'11.423	159.068 km/h
Name	佐藤 樹 / SATO	Total Time	32'10.212	11 Laps
Team	HELM MOTORSPORTS F110	Average Lap Time	2'56.796	
Type		Today's Rank	9 / 44	
		Today's Top Time	2'10.604	160.066 km/h

Lap	Passing Time	Lap Time	Sec1	Sec2	Sec3	Sec4	km/h
			39.511	23.868	56.706	42.161	138.768
1.	2'42.246						
2.	7'16.717	4'34.471 (10)	1'29.924	42.720	1'34.078	47.749	84.299
3.	11'07.796	3'51.079 (9)	1'04.192	36.988	1'27.095	42.804	74.064
4.	13'20.119	2'12.323 (3)	36.659	22.124	48.989	24.551	211.154
5.	15'39.719	2'19.600 (6)	36.567	21.845	52.386	28.802	173.597
6.	19'28.553	3'48.834 (8)	49.074	43.436	1'33.745	42.579	77.872
7.	21'42.499	2'13.946 (4)	38.117	22.322	49.044	24.463	209.642
8.	23'54.332	2'11.833 (2)	36.936	21.741	48.821	24.335	209.143
9.	26'05.755	B 2'11.423 (1)	36.459	21.851	48.773	24.340	209.642
10.	28'23.308	2'17.553 (5)	36.543	21.731	50.353	28.926	181.863
11.	32'10.212	3'46.904 (7)	46.437	43.592	1'30.336	46.539	93.051

FIA-F4 第7戦 決勝

2023 / 8 / 26 :

 SUZUKA CIRCUIT
Full Course 4-Wheels(5,807m)

個別ラップ表

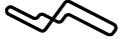
Weather :Sunny
Track :Dry

No	77	Best Time	2'12.107	158.244 km/h
Name	小松 響/H.KOMATSU	Total Time	23'54.865	8 Laps
Team	WARMTECH Skill Speed	Average Lap Time	3'01.662	
Type		Today's Rank	17 / 44	
		Today's Top Time	2'10.604	160.066 km/h

Lap	Passing Time	Lap Time	Sec1	Sec2	Sec3	Sec4	km/h
			39.702	24.090	57.024	42.411	140.096
1.	2'43.227						
2.	7'17.585	4'34.358 (7)	1'29.879	42.491	1'33.857	48.131	84.543
3.	11'08.104	3'50.519 (6)	1'03.857	37.387	1'26.577	42.698	75.205
4.	13'20.777	2'12.673 (2)	36.730	22.197	49.181	24.565	211.663
5.	15'40.166	2'19.389 (4)	36.510	21.824	52.531	28.524	169.903
6.	19'28.877	3'48.711 (5)	49.068	43.987	1'33.121	42.535	77.120
7.	21'42.758	2'13.881 (3)	37.868	22.684	48.981	24.348	213.204
8.	23'54.865	B 2'12.107 (1)	37.120	21.816	48.846	24.325	212.688

FIA-F4 第7戦 決勝

2023 / 8 / 26 :

 SUZUKA CIRCUIT
Full Course 4-Wheels(5,807m)

個別ラップ表

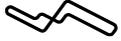
Weather :Sunny
Track :Dry

No	78	Best Time	2'13.549	156.536 km/h
Name	小野 陽平/Y.ONO	Total Time	32'26.515	11 Laps
Team	Reversal Spirit	Average Lap Time	2'56.074	
Type		Today's Rank	30 / 44	
		Today's Top Time	2'10.604	160.066 km/h

Lap	Passing Time	Lap Time	Sec1	Sec2	Sec3	Sec4	km/h
			44.972	28.097	1'08.860	43.843	176.740
1.	3'05.772						
2.	7'39.802	4'34.030 (10)	1'48.867	25.767	1'28.038	51.358	111.049
3.	11'16.114	3'36.312 (7)	55.294	37.118	1'21.784	42.116	108.578
4.	13'30.937	2'14.823 (4)	37.298	22.725	50.014	24.786	210.647
5.	15'58.845	2'27.908 (6)	36.983	22.589	58.218	30.118	138.113
6.	19'36.048	3'37.203 (8)	42.978	44.968	1'28.462	40.795	89.724
7.	21'50.161	2'14.113 (2)	37.281	22.330	49.597	24.905	212.174
8.	24'03.710	B 2'13.549 (1)	37.008	22.226	49.408	24.907	213.723
9.	26'17.901	2'14.191 (3)	37.092	22.375	49.623	25.101	210.647
10.	28'44.668	2'26.767 (5)	37.036	22.335	55.251	32.145	160.879
11.	32'26.515	3'41.847 (9)	40.448	41.014	1'30.507	49.878	111.898

FIA-F4 第7戦 決勝

2023 / 8 / 26 :

 SUZUKA CIRCUIT
Full Course 4-Wheels(5,807m)

個別ラップ表

Weather :Sunny
Track :Dry

No	80	Best Time	2'12.803	157.415 km/h
Name	野澤 勇翔/Y.NOZAWA	Total Time	32'21.772	11 Laps
Team	OTG DL F4CHALLENGE	Average Lap Time	2'55.900	
Type		Today's Rank	26 / 44	
		Today's Top Time	2'10.604	160.066 km/h

Lap	Passing Time	Lap Time		Sec1	Sec2	Sec3	Sec4	km/h
				43.653	27.797	1'07.118	44.197	174.286
1.	3'02.765							
2.	7'36.088	4'33.323 (10)		1'47.646	26.937	1'27.961	50.779	109.390
3.	11'14.631	3'38.543 (7)		57.129	37.354	1'22.209	41.851	99.818
4.	13'28.600	2'13.969 (4)		37.375	22.434	49.214	24.946	209.642
5.	15'54.049	2'25.449 (5)		36.659	22.202	57.270	29.318	144.474
6.	19'34.001	3'39.952 (8)		44.293	45.439	1'29.624	40.596	85.949
7.	21'47.638	2'13.637 (3)		37.094	22.230	49.381	24.932	216.355
8.	24'00.618	2'12.980 (2)		37.018	22.241	49.214	24.507	214.244
9.	26'13.421	B 2'12.803 (1)		36.843	22.219	49.105	24.636	213.723
10.	28'40.974	2'27.553 (6)		36.996	22.203	55.629	32.725	172.235
11.	32'21.772	3'40.798 (9)		38.867	43.751	1'30.222	47.958	96.740

FIA-F4 第7戦 決勝

2023 / 8 / 26 :

 SUZUKA CIRCUIT
Full Course 4-Wheels(5,807m)

個別ラップ表

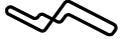
Weather :Sunny
Track :Dry

No	81	Best Time	2'11.060	159.509 km/h
Name	卜部 和久/K.URABE	Total Time	32'09.019	11 Laps
Team	BJ Racing F110	Average Lap Time	2'56.941	
Type		Today's Rank	8 / 44	
		Today's Top Time	2'10.604	160.066 km/h

Lap	Passing Time	Lap Time		Sec1	Sec2	Sec3	Sec4	km/h
				38.814	23.532	55.347	41.912	150.154
1.	2'39.605			1'29.928	42.746	1'34.398	47.871	83.897
2.	7'14.548	4'34.943 (10)		1'03.876	37.333	1'27.883	42.908	77.735
3.	11'06.548	3'52.000 (9)		36.877	21.980	48.751	24.383	214.768
4.	13'18.539	2'11.991 (3)		37.072	22.014	51.363	28.574	175.680
5.	15'37.562	2'19.023 (6)		49.654	42.488	1'35.299	42.834	77.735
6.	19'27.837	3'50.275 (8)		38.598	22.194	48.752	24.151	212.174
7.	21'41.532	2'13.695 (4)		36.582	21.868	48.524	24.086	213.723
8.	23'52.592	B 2'11.060 (1)		36.721	21.852	48.825	24.485	216.355
9.	26'04.475	2'11.883 (2)		36.721	21.875	50.252	28.844	185.316
10.	28'22.167	2'17.692 (5)		46.971	43.417	1'30.203	46.261	93.248
11.	32'09.019	3'46.852 (7)						

FIA-F4 第7戦 決勝

2023 / 8 / 26 :

 **SUZUKA CIRCUIT**
Full Course 4-Wheels(5,807m)

個別ラップ表

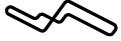
Weather :Sunny
Track :Dry

No	86	Best Time	5'21.335	65.057 km/h
Name	大阪 八郎/H.OSAKA	Total Time	9'38.730	2 Laps
Team	Dr.Dry F110	Average Lap Time	5'21.335	
Type		Today's Rank	37 / 44	
		Today's Top Time	2'10.604	160.066 km/h

Lap	Passing Time	Lap Time	Sec1	Sec2	Sec3	Sec4	km/h
			1'49.696	33.260	1'09.861	44.578	142.366
1.	4'17.395 Pit	B 5'21.335 (1)	3'20.377	27.525	56.430	37.003	194.336
2.	9'38.730 Pit						

FIA-F4 第7戦 決勝

2023 / 8 / 26 :

 SUZUKA CIRCUIT
Full Course 4-Wheels(5,807m)

個別ラップ表

Weather :Sunny
Track :Dry

No	87	Best Time	2'12.317	157.993 km/h
Name	下野 璃央/R.SHIMONO	Total Time	32'18.313	11 Laps
Team	Dr.Dry F110	Average Lap Time	2'56.307	
Type		Today's Rank	21 / 44	
		Today's Top Time	2'10.604	160.066 km/h

Lap	Passing Time	Lap Time	Sec1	Sec2	Sec3	Sec4	km/h
			41.793	26.255	1'03.190	44.001	184.538
1.	2'55.239						
2.	7'28.087	4'32.848 (10)	1'38.620	31.320	1'32.427	50.481	85.865
3.	11'11.899	3'43.812 (9)	1'00.411	36.743	1'24.277	42.381	98.697
4.	13'24.216	B 2'12.317 (1)	36.884	22.103	48.960	24.370	211.663
5.	15'49.121	2'24.905 (6)	36.523	22.517	55.907	29.958	182.241
6.	19'32.501	3'43.380 (8)	46.242	44.790	1'29.986	42.362	87.577
7.	21'46.062	2'13.561 (4)	36.777	22.664	49.667	24.453	211.663
8.	23'59.157	2'13.095 (3)	37.442	22.262	49.161	24.230	213.723
9.	26'11.859	2'12.702 (2)	36.757	22.159	48.991	24.795	213.723
10.	28'35.845	2'23.986 (5)	37.317	22.264	53.342	31.063	180.741
11.	32'18.313	3'42.468 (7)	40.564	44.115	1'30.300	47.489	90.744

FIA-F4 第7戦 決勝

2023 / 8 / 26 :

 SUZUKA CIRCUIT
Full Course 4-Wheels(5,807m)

個別ラップ表

Weather :Sunny
Track :Dry

No	88	Best Time	2'11.626	158.823 km/h
Name	荒川 麟/R.ARAKAWA	Total Time	32'08.454	11 Laps
Team	Dr.Dry F110	Average Lap Time	2'56.700	
Type		Today's Rank	11 / 44	
		Today's Top Time	2'10.604	160.066 km/h

Lap	Passing Time	Lap Time		Sec1	Sec2	Sec3	Sec4	km/h
				39.304	23.818	56.459	41.865	141.449
1.	2'41.446							
2.	7'16.054	4'34.608 (10)		1'29.702	42.785	1'34.105	48.016	84.462
3.	11'07.161	3'51.107 (9)		1'03.988	37.062	1'27.419	42.638	71.706
4.	13'19.331	2'12.170 (3)		36.848	21.968	49.020	24.334	210.144
5.	15'38.345	2'19.014 (6)		36.593	21.979	51.855	28.587	177.097
6.	19'28.081	3'49.736 (8)		49.464	42.803	1'34.755	42.714	79.206
7.	21'40.324	2'12.243 (4)		37.161	21.917	48.865	24.300	211.663
8.	23'51.950	B 2'11.626 (1)		36.657	21.837	48.846	24.286	211.154
9.	26'03.998	2'12.048 (2)		36.985	21.846	49.036	24.181	210.647
10.	28'21.508	2'17.510 (5)		36.540	21.909	50.235	28.826	187.692
11.	32'08.454	3'46.946 (7)		47.165	43.242	1'30.483	46.056	94.757

FIA-F4 第7戦 決勝

2023 / 8 / 26 :

 SUZUKA CIRCUIT
Full Course 4-Wheels(5,807m)

個別ラップ表

Weather :Sunny
Track :Dry

No	96	Best Time	2'13.553	156.531 km/h
Name	齋藤 真紀雄/M.SAITO	Total Time	32'25.554	11 Laps
Team	CSマーケティング AKILAND F110	Average Lap Time	2'56.399	
Type		Today's Rank	31 / 44	
		Today's Top Time	2'10.604	160.066 km/h

Lap	Passing Time	Lap Time		Sec1	Sec2	Sec3	Sec4	km/h
				43.425	27.078	1'05.965	45.089	198.733
1.	3'01.557							
2.	7'34.838	4'33.281 (10)	1'47.915	26.973	1'26.084	52.309	109.390	
3.	11'14.322	3'39.484 (8)	57.084	37.714	1'22.031	42.655	101.667	
4.	13'28.413	2'14.091 (4)	37.440	22.410	49.342	24.899	208.646	
5.	15'55.576	2'27.163 (5)	37.427	22.830	57.848	29.058	151.972	
6.	19'34.738	3'39.162 (7)	43.940	45.111	1'29.180	40.931	87.490	
7.	21'48.305	2'13.567 (2)	37.372	22.147	49.094	24.954	213.204	
8.	24'01.858	B 2'13.553 (1)	36.997	22.376	49.565	24.615	212.688	
9.	26'15.533	2'13.675 (3)	37.305	22.176	49.436	24.758	210.647	
10.	28'43.633	2'28.100 (6)	37.454	22.372	55.396	32.878	174.980	
11.	32'25.554	3'41.921 (9)	41.011	40.817	1'30.104	49.989	104.821	

FIA-F4 第7戦 決勝

2023 / 8 / 26 :

 SUZUKA CIRCUIT
Full Course 4-Wheels(5,807m)

個別ラップ表

Weather :Sunny
Track :Dry

No	98	Best Time	2'12.538	157.730 km/h
Name	三島 優輝/Y.MISHIMA	Total Time	32'17.196	11 Laps
Team	BJ Racing F110	Average Lap Time	2'57.161	
Type		Today's Rank	23 / 44	
		Today's Top Time	2'10.604	160.066 km/h

Lap	Passing Time	Lap Time	Sec1	Sec2	Sec3	Sec4	km/h
			40.351	24.323	58.422	42.481	173.941
1.	2'45.577						
2.	7'20.724	4'35.147 (10)	1'33.856	38.577	1'33.044	49.670	88.638
3.	11'08.920	3'48.196 (9)	1'02.396	37.231	1'25.734	42.835	76.985
4.	13'22.520	2'13.600 (2)	37.010	22.112	49.005	25.473	213.723
5.	15'45.666	2'23.146 (5)	37.457	22.124	54.823	28.742	167.314
6.	19'31.139	3'45.473 (8)	47.574	44.401	1'31.160	42.338	83.103
7.	21'44.968	2'13.829 (4)	37.062	22.919	49.257	24.591	215.294
8.	23'57.506	B 2'12.538 (1)	36.949	21.995	48.926	24.668	214.244
9.	26'11.264	2'13.758 (3)	37.088	21.996	48.881	25.793	213.204
10.	28'34.922	2'23.658 (6)	37.678	22.144	52.923	30.913	190.130
11.	32'17.196	3'42.274 (7)	40.690	44.282	1'30.304	46.998	89.178