



Full Course 4-Wheels(5,807m)

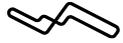
個別ラップ表

Weather :Sunny

Track :Dry

No	2	Best Time	2'15.903	153.824 km/h
Name	仲尾 恵史/K.NAKAO	Total Time	31'22.703	9 Laps
Team	TCS AKILAND F110	Average Lap Time	3'21.448	
Type		Today's Rank	35 / 46	
		Today's Top Time	2'10.812	159.811 km/h

Lap	Passing Time	Lap Time	Sec1	Sec2	Sec3	Sec4	km/h
			1'49.044	37.658	1'21.571	42.845	118.703
1.	4'31.118						
2.	7'59.580	3'28.462 (4)	50.149	38.798	1'11.237	48.278	104.571
3.	11'05.569	3'05.989 (3)	45.246	35.113	1'19.523	26.107	186.497
4.	13'29.684	2'24.115 (2)	37.482	23.453	55.374	27.806	191.790
5.	17'04.513	3'34.829 (5)	40.754	28.877	1'39.035	46.163	40.591
6.	20'51.347	3'46.834 (6)	44.403	45.108	1'43.119	34.204	128.234
7.	25'03.541	4'12.194 (8)	1'11.630	36.740	1'42.178	41.646	153.566
8.	29'06.800	4'03.259 (7)	54.721	36.755	1'33.824	57.959	57.600
9.	31'22.703	B 2'15.903 (1)	37.764	22.887	49.629	25.623	213.723



SUZUKA CIRCUIT
Full Course 4-Wheels(5,807m)

個別ラップ表

Weather :Sunny

Track :Dry

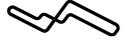
No	5	Best Time	2'10.968	159.621 km/h
Name	三井 優介/Y.MITSUI	Total Time	31'02.376	9 Laps
Team	HFDP RACING TEAM	Average Lap Time	3'23.561	
Type		Today's Rank	2 / 46	
		Today's Top Time	2'10.812	159.811 km/h

Lap	Passing Time	Lap Time	Sec1	Sec2	Sec3	Sec4	km/h
			1'04.027	38.271	1'27.612	43.974	90.370
1.	3'53.884						
2.	7'20.788	3'26.904 (4)	59.688	34.754	1'13.372	39.090	112.760
3.	10'45.892	3'25.104 (3)	56.585	33.174	1'30.103	25.242	170.895
4.	12'58.515	2'12.623 (2)	35.727	21.614	49.293	25.989	214.244
5.	16'36.128	3'37.613 (5)	45.534	32.525	1'41.062	38.492	58.327
6.	20'22.740	3'46.612 (6)	50.064	40.097	1'30.738	45.713	87.752
7.	24'31.543	4'08.803 (7)	1'09.870	39.563	1'33.633	45.737	86.118
8.	28'51.408	4'19.865 (8)	1'02.955	34.290	1'40.918	1'01.702	53.140
9.	31'02.376	B 2'10.968 (1)	36.299	21.771	48.992	23.906	214.768

2023 FIA-F4 選手権 第3戦&第4戦

FIA-F4 第3戦 決勝

2023 / 6 / 3 :


 SUZUKA CIRCUIT
 Full Course 4-Wheels(5,807m)

個別ラップ表

Weather :Sunny
Track :Dry

No	6	Best Time	2'11.005	159.576 km/h
Name	野村 勇斗/Y.NOMURA	Total Time	31'03.361	9 Laps
Team	HFDP RACING TEAM	Average Lap Time	3'23.470	
Type		Today's Rank	3 / 46	
		Today's Top Time	2'10.812	159.811 km/h

Lap	Passing Time	Lap Time	Sec1	Sec2	Sec3	Sec4	km/h
			1'06.089	38.068	1'27.716	43.726	91.787
1.	3'55.599						
2.	7'22.130	3'26.531 (4)	59.237	35.609	1'12.599	39.086	115.731
3.	10'47.222	3'25.092 (3)	56.440	33.391	1'29.785	25.476	170.895
4.	13'01.052	2'13.830 (2)	36.619	21.858	49.838	25.515	213.723
5.	16'37.912	3'36.860 (5)	44.419	32.445	1'41.257	38.739	63.331
6.	20'24.329	3'46.417 (6)	49.906	40.348	1'31.216	44.947	91.691
7.	24'33.488	4'09.159 (7)	1'10.066	39.869	1'33.737	45.487	96.000
8.	28'52.356	4'18.868 (8)	1'02.606	34.756	1'40.408	1'01.098	53.301
9.	31'03.361	B 2'11.005 (1)	36.418	21.673	48.766	24.148	217.426



Full Course 4-Wheels(5,807m)

個別ラップ表

Weather :Sunny

Track :Dry

No	7	Best Time	2'12.224	158.104 km/h
Name	森山 冬星/T.MORIYAMA	Total Time	31'04.048	9 Laps
Team	HFDP RACING TEAM	Average Lap Time	3'23.691	
Type		Today's Rank	12 / 46	
		Today's Top Time	2'10.812	159.811 km/h

Lap	Passing Time	Lap Time	Sec1	Sec2	Sec3	Sec4	km/h
			1'04.906	38.268	1'27.546	43.800	89.908
1.	3'54.520						
2.	7'21.318	3'26.798 (4)	59.567	35.144	1'12.880	39.207	114.824
3.	10'46.531	3'25.213 (3)	56.564	33.315	1'30.105	25.229	170.895
4.	12'59.147	2'12.616 (2)	35.630	21.732	49.147	26.107	214.768
5.	16'36.401	3'37.254 (5)	45.410	32.552	1'41.003	38.289	61.000
6.	20'23.209	3'46.808 (6)	50.305	40.035	1'30.936	45.532	90.744
7.	24'32.150	4'08.941 (7)	1'09.957	39.621	1'33.460	45.903	93.646
8.	28'51.824	4'19.674 (8)	1'02.804	34.604	1'40.653	1'01.613	53.594
9.	31'04.048	B 2'12.224 (1)	37.820	21.737	48.654	24.013	215.823



Full Course 4-Wheels(5,807m)

個別ラップ表

Weather :Sunny

Track :Dry

No	8	Best Time	2'21.579	147.657 km/h
Name	半田 昌宗/M.HANDA	Total Time	13'24.561	4 Laps
Team	SD-STYLE GMB F110	Average Lap Time	2'59.466	
Type		Today's Rank	42 / 46	
		Today's Top Time	2'10.812	159.811 km/h

Lap	Passing Time	Lap Time	Sec1	Sec2	Sec3	Sec4	km/h
			1'43.435	36.989	1'22.579	43.159	114.524
1.	4'26.162						
		3'27.700 (3)	50.834	38.815	1'11.105	46.946	95.168
2.	7'53.862						
		3'09.120 (2)	46.806	34.871	1'21.053	26.390	184.538
3.	11'02.982						
		B 2'21.579 (1)	36.438	23.071	54.351	27.719	167.314
4.	13'24.561						



Full Course 4-Wheels(5,807m)

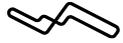
個別ラップ表

Weather :Sunny

Track :Dry

No	10	Best Time	2'15.613	154.153 km/h
Name	植田 正幸/M.UEDA	Total Time	31'17.299	9 Laps
Team	アキランド with Rn-sports	Average Lap Time	3'22.176	
Type		Today's Rank	33 / 46	
		Today's Top Time	2'10.812	159.811 km/h

Lap	Passing Time	Lap Time	Sec1	Sec2	Sec3	Sec4	km/h
			1'34.796	36.227	1'24.747	44.120	136.398
1.	4'19.890						
2.	7'47.495	3'27.605 (4)	53.402	37.239	1'12.137	44.827	124.243
3.	11'00.562	3'13.067 (3)	49.211	33.923	1'23.187	26.746	183.766
4.	13'20.956	2'20.394 (2)	37.556	23.119	52.848	26.871	173.941
5.	16'57.354	3'36.398 (5)	40.556	30.974	1'38.873	45.995	39.568
6.	20'43.439	3'46.085 (6)	44.555	44.617	1'38.316	38.597	138.549
7.	24'54.713	4'11.274 (8)	1'11.548	37.126	1'37.922	44.678	144.712
8.	29'01.686	4'06.973 (7)	57.120	35.461	1'36.940	57.452	57.299
9.	31'17.299	B 2'15.613 (1)	37.535	22.956	49.696	25.426	215.823



SUZUKA CIRCUIT
Full Course 4-Wheels(5,807m)

個別ラップ表

Weather :Sunny

Track :Dry

No	11	Best Time	2'15.754	153.993 km/h
Name	中島 功/I.NAKASHIMA	Total Time	31'25.933	9 Laps
Team	Rn.SHINSEI.F110	Average Lap Time	3'21.372	
Type		Today's Rank	34 / 46	
		Today's Top Time	2'10.812	159.811 km/h

Lap	Passing Time	Lap Time	Sec1	Sec2	Sec3	Sec4	km/h
			1'54.994	36.240	1'22.014	41.709	127.489
1.	4'34.957						
		3'29.057 (4)	49.308	40.496	1'09.373	49.880	98.255
2.	8'04.014						
		3'04.888 (3)	45.428	34.358	1'18.182	26.920	184.538
3.	11'08.902						
		2'24.172 (2)	37.150	23.246	56.006	27.770	206.682
4.	13'33.074						
		3'34.992 (5)	40.439	28.321	1'39.632	46.600	35.912
5.	17'08.066						
		3'47.017 (6)	43.653	45.717	1'45.644	32.003	122.340
6.	20'55.083						
		4'12.251 (8)	1'10.721	36.625	1'43.684	41.221	142.136
7.	25'07.334						
		4'02.845 (7)	53.742	37.715	1'32.726	58.662	53.791
8.	29'10.179						
		B 2'15.754 (1)	37.797	22.776	49.951	25.230	215.294
9.	31'25.933						



Full Course 4-Wheels(5,807m)

個別ラップ表

Weather :Sunny

Track :Dry

No	12	Best Time	2'13.503	156.590 km/h
Name	洞地 遼大/R.HORACHI	Total Time	31'06.726	9 Laps
Team	HIROTEX AKILAND F110	Average Lap Time	3'23.209	
Type		Today's Rank	21 / 46	
		Today's Top Time	2'10.812	159.811 km/h

Lap	Passing Time	Lap Time	Sec1	Sec2	Sec3	Sec4	km/h
			1'14.188	35.686	1'27.788	43.386	73.445
1.	4'01.048		58.771	34.478	1'12.558	39.936	108.444
2.	7'26.791	3'25.743 (4)	55.556	33.222	1'27.969	25.847	174.632
3.	10'49.385	3'22.594 (3)	36.090	22.061	51.080	25.697	211.154
4.	13'04.313	2'14.928 (2)	42.788	32.435	1'41.002	40.553	64.922
5.	16'41.091	3'36.778 (5)	48.961	40.223	1'31.939	44.860	96.105
6.	20'27.074	3'45.983 (6)	1'09.418	40.123	1'33.483	46.187	119.836
7.	24'36.285	4'09.211 (7)	1'02.066	34.559	1'39.689	1'00.624	53.366
8.	28'53.223	4'16.938 (8)	37.218	21.862	49.753	24.670	219.600
9.	31'06.726	B 2'13.503 (1)					



Full Course 4-Wheels(5,807m)

個別ラップ表

Weather :Sunny

Track :Dry

No	13	Best Time	2'14.844	155.032 km/h
Name	藤原 誠/M.FUJIWARA	Total Time	31'23.092	9 Laps
Team	B-MAX ENGINEERING	Average Lap Time	3'21.161	
Type		Today's Rank	29 / 46	
		Today's Top Time	2'10.812	159.811 km/h

Lap	Passing Time	Lap Time	Sec1	Sec2	Sec3	Sec4	km/h
			1'53.468	36.516	1'22.411	41.404	127.674
1.	4'33.799						
2.	8'02.852	3'29.053 (4)	49.044	40.358	1'10.103	49.548	95.375
3.	11'07.189	3'04.337 (3)	44.760	34.923	1'18.526	26.128	188.094
4.	13'32.355	2'25.166 (2)	37.526	23.742	56.190	27.708	200.091
5.	17'07.132	3'34.777 (5)	40.485	28.047	1'39.694	46.551	34.420
6.	20'54.053	3'46.921 (6)	43.754	45.398	1'45.265	32.504	120.825
7.	25'05.679	4'11.626 (8)	1'11.046	36.639	1'43.587	40.354	135.138
8.	29'08.248	4'02.569 (7)	54.310	37.418	1'33.257	57.584	54.866
9.	31'23.092	B 2'14.844 (1)	38.069	22.694	49.284	24.797	214.244



Full Course 4-Wheels(5,807m)

個別ラップ表

Weather :Sunny

Track :Dry

No	14	Best Time	2'12.383	157.915 km/h
Name	田上 蒼竜/S.TAGAMI	Total Time	31'10.523	9 Laps
Team	ガレージENZO ZAP F110	Average Lap Time	3'22.168	
Type		Today's Rank	13 / 46	
		Today's Top Time	2'10.812	159.811 km/h

Lap	Passing Time	Lap Time	Sec1	Sec2	Sec3	Sec4	km/h
			1'27.676	34.908	1'25.615	44.980	98.475
1.	4'13.179						
2.	7'40.404	3'27.225 (4)	54.948	35.613	1'12.467	44.197	106.731
3.	10'54.363	3'13.959 (3)	51.132	33.230	1'24.206	25.391	182.241
4.	13'15.337	2'20.974 (2)	36.360	22.267	55.494	26.853	194.336
5.	16'49.959	3'34.622 (5)	40.217	32.035	1'38.729	43.641	56.200
6.	20'36.390	3'46.431 (6)	47.355	43.045	1'35.841	40.190	132.289
7.	24'46.902	4'10.512 (7)	1'10.178	39.219	1'36.185	44.930	95.791
8.	28'58.140	4'11.238 (8)	59.773	34.776	1'37.865	58.824	56.708
9.	31'10.523	B 2'12.383 (1)	36.644	22.097	49.413	24.229	213.723

2023 FIA-F4 選手権 第3戦&第4戦

FIA-F4 第3戦 決勝

2023 / 6 / 3 :


 SUZUKA CIRCUIT
 Full Course 4-Wheels(5,807m)

個別ラップ表

Weather :Sunny
Track :Dry

No	15	Best Time	2'13.900	156.125 km/h
Name	渡部 智仁/T.WATABE	Total Time	31'13.009	9 Laps
Team	Media Do YBS 影山 F110	Average Lap Time	3'22.169	
Type		Today's Rank	24 / 46	
		Today's Top Time	2'10.812	159.811 km/h

Lap	Passing Time	Lap Time	Sec1	Sec2	Sec3	Sec4	km/h
			1'31.177	34.374	1'25.847	44.259	96.210
1.	4'15.657		54.629	36.201	1'11.629	44.275	125.486
2.	7'42.391	3'26.734 (4)	50.810	33.319	1'24.394	25.754	181.863
3.	10'56.668	3'14.277 (3)	36.417	22.054	55.247	26.629	177.455
4.	13'17.015	2'20.347 (2)	40.514	31.675	1'38.683	44.491	48.746
5.	16'52.378	3'35.363 (5)	46.265	43.659	1'36.286	39.658	143.295
6.	20'38.246	3'45.868 (6)	1'10.585	38.827	1'35.951	45.347	106.602
7.	24'48.956	4'10.710 (8)	59.527	34.563	1'38.069	57.994	60.747
8.	28'59.109	4'10.153 (7)	37.877	22.324	49.111	24.588	214.768
9.	31'13.009	B 2'13.900 (1)					



Full Course 4-Wheels(5,807m)

個別ラップ表

Weather :Sunny

Track :Dry

No	16	Best Time	2'12.060	158.301 km/h
Name	西村 和真/K.NISHIMURA	Total Time	31'08.849	9 Laps
Team	Media Do YBS 影山 F110	Average Lap Time	3'22.289	
Type		Today's Rank	8 / 46	
		Today's Top Time	2'10.812	159.811 km/h

Lap	Passing Time	Lap Time	Sec1	Sec2	Sec3	Sec4	km/h
			1'24.562	35.281	1'25.546	45.144	87.752
1.	4'10.533						
2.	7'37.248	3'26.715 (4)	55.471	35.051	1'12.865	43.328	107.122
3.	10'53.001	3'15.753 (3)	51.950	33.101	1'24.718	25.984	179.632
4.	13'12.555	2'19.554 (2)	36.444	22.173	54.178	26.759	177.097
5.	16'48.064	3'35.509 (5)	40.007	32.892	1'39.645	42.965	62.833
6.	20'33.854	3'45.790 (6)	46.923	42.761	1'33.712	42.394	134.931
7.	24'43.682	4'09.828 (7)	1'09.897	39.535	1'35.625	44.771	105.959
8.	28'56.789	4'13.107 (8)	1'00.722	34.491	1'38.860	59.034	55.176
9.	31'08.849	B 2'12.060 (1)	36.730	21.937	49.105	24.288	218.507



Full Course 4-Wheels(5,807m)

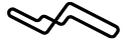
個別ラップ表

Weather :Sunny

Track :Dry

No	18	Best Time	2'19.706	149.637 km/h
Name	塚本 法生/N.TSUKAMOTO	Total Time	31'32.780	9 Laps
Team	フィールド AKILAND F110	Average Lap Time	3'21.604	
Type		Today's Rank	40 / 46	
		Today's Top Time	2'10.812	159.811 km/h

Lap	Passing Time	Lap Time	Sec1	Sec2	Sec3	Sec4	km/h
			2'00.235	35.484	1'21.413	42.813	120.825
1.	4'39.945						
2.	8'08.844	3'28.899 (4)	50.068	39.958	1'07.839	51.034	102.617
3.	11'12.740	3'03.896 (3)	48.866	32.425	1'14.079	28.526	184.926
4.	13'38.307	2'25.567 (2)	39.108	24.690	54.394	27.375	200.091
5.	17'13.383	3'35.076 (5)	39.608	27.657	1'41.050	46.761	33.147
6.	21'00.854	3'47.471 (6)	41.791	45.991	1'50.229	29.460	126.207
7.	25'11.978	4'11.124 (8)	1'10.554	35.816	1'45.229	39.525	159.419
8.	29'13.074	4'01.096 (7)	52.905	37.638	1'32.458	58.095	49.852
9.	31'32.780	B 2'19.706 (1)	38.377	23.717	50.984	26.628	212.174



SUZUKA CIRCUIT
Full Course 4-Wheels(5,807m)

個別ラップ表

Weather :Sunny
Track :Dry

No	21	Best Time	2'16.394	153.271 km/h
Name	小嶋 禎一/T.KOJIMA	Total Time	31'19.854	9 Laps
Team	Classic Car.jp Eagle	Average Lap Time	3'22.145	
Type		Today's Rank	38 / 46	
		Today's Top Time	2'10.812	159.811 km/h

Lap	Passing Time	Lap Time	Sec1	Sec2	Sec3	Sec4	km/h
			1'39.239	35.826	1'23.921	43.704	112.184
1.	4'22.690						
		3'29.539 (4)	51.980	38.994	1'10.774	47.791	112.615
2.	7'52.229						
		3'09.340 (3)	46.297	34.828	1'21.435	26.780	184.151
3.	11'01.569						
		2'22.263 (2)	37.091	23.423	53.952	27.797	181.488
4.	13'23.832						
		3'35.782 (5)	40.040	31.321	1'37.398	47.023	35.066
5.	16'59.614						
		3'46.673 (6)	44.281	45.108	1'41.024	36.260	117.276
6.	20'46.287						
		4'11.395 (8)	1'11.281	37.024	1'39.577	43.513	133.699
7.	24'57.682						
		4'05.778 (7)	55.728	36.525	1'35.526	57.999	56.525
8.	29'03.460						
		B 2'16.394 (1)	37.063	22.698	50.159	26.474	210.144
9.	31'19.854						

2023 FIA-F4 選手権 第3戦&第4戦

FIA-F4 第3戦 決勝

2023 / 6 / 3 :


 SUZUKA CIRCUIT
 Full Course 4-Wheels(5,807m)

個別ラップ表

Weather :Sunny

Track :Dry

No	22	Best Time	2'12.198	158.136 km/h
Name	藤原 優汰/Y.FUJIWARA	Total Time	31'08.069	9 Laps
Team	藤原オート AKILAND F110	Average Lap Time	3'22.417	
Type		Today's Rank	11 / 46	
		Today's Top Time	2'10.812	159.811 km/h

Lap	Passing Time	Lap Time	Sec1	Sec2	Sec3	Sec4	km/h
			1'22.378	35.251	1'26.138	44.961	81.940
1.	4'08.728						
2.	7'35.291	3'26.563 (4)	55.998	34.866	1'12.977	42.722	105.577
3.	10'52.154	3'16.863 (3)	52.422	33.107	1'25.455	25.879	178.900
4.	13'11.234	2'19.080 (2)	36.481	22.101	53.891	26.607	188.903
5.	16'46.152	3'34.918 (5)	39.732	33.426	1'39.460	42.300	60.288
6.	20'32.084	3'45.932 (6)	47.759	42.566	1'32.708	42.899	114.226
7.	24'42.066	4'09.982 (7)	1'10.196	39.441	1'35.591	44.754	117.590
8.	28'55.871	4'13.805 (8)	1'00.891	34.577	1'38.968	59.369	56.489
9.	31'08.069	B 2'12.198 (1)	36.766	21.995	49.094	24.343	216.889

FIA-F4 第3戦 決勝

2023 / 6 / 3 :

 SUZUKA CIRCUIT

個別ラップ表

Weather :Sunny

Full Course 4-Wheels(5,807m)

Track :Dry

No	23	Best Time	2'22.035	147.183 km/h
Name	YUGO	Total Time	31'39.579	9 Laps
Team	S2R Racing	Average Lap Time	3'22.002	
Type		Today's Rank	43 / 46	
		Today's Top Time	2'10.812	159.811 km/h

Lap	Passing Time	Lap Time		Sec1	Sec2	Sec3	Sec4	km/h
				2'03.964	37.882	1'18.385	43.326	125.307
1.	4'43.557			50.147	40.092	1'08.232	50.851	96.316
2.	8'12.879	3'29.322 (4)		49.912	30.185	1'12.817	28.956	174.632
3.	11'14.749	3'01.870 (3)		41.228	26.616	54.223	28.062	208.646
4.	13'44.878	2'30.129 (2)		40.343	25.412	1'42.839	44.827	33.591
5.	17'18.299	3'33.421 (5)		46.636	42.082	1'52.434	31.743	105.704
6.	21'11.194	3'52.895 (6)		1'04.159	36.648	1'47.227	38.841	135.556
7.	25'18.069	4'06.875 (8)		51.770	38.170	1'30.611	58.924	42.870
8.	29'17.544	3'59.475 (7)		39.838	24.168	51.604	26.425	208.646
9.	31'39.579	B 2'22.035 (1)						



Full Course 4-Wheels(5,807m)

個別ラップ表

Weather :Sunny

Track :Dry

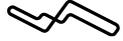
No	28	Best Time	2'13.432	156.673 km/h
Name	中村 賢明/Y.NAKAMURA	Total Time	31'14.402	9 Laps
Team	トムス フォーミュラカレッジ F110	Average Lap Time	3'22.003	
Type		Today's Rank	20 / 46	
		Today's Top Time	2'10.812	159.811 km/h

Lap	Passing Time	Lap Time	Sec1	Sec2	Sec3	Sec4	km/h
			1'33.408	35.573	1'25.417	43.979	113.050
1.	4'18.377						
2.	7'45.840	3'27.463 (4)	54.043	36.577	1'12.366	44.477	136.186
3.	10'58.597	3'12.757 (3)	50.096	33.396	1'23.738	25.527	181.113
4.	13'20.034	2'21.437 (2)	35.935	22.179	56.374	26.949	172.574
5.	16'55.983	3'35.949 (5)	39.681	31.908	1'39.201	45.159	40.220
6.	20'41.418	3'45.435 (6)	44.672	44.686	1'37.824	38.253	133.902
7.	24'51.805	4'10.387 (8)	1'10.739	38.137	1'37.686	43.825	150.411
8.	29'00.970	4'09.165 (7)	59.015	34.802	1'37.866	57.482	60.247
9.	31'14.402	B 2'13.432 (1)	36.814	22.619	49.195	24.804	215.294

2023 FIA-F4 選手権 第3戦&第4戦

FIA-F4 第3戦 決勝

2023 / 6 / 3 :


 SUZUKA CIRCUIT
 Full Course 4-Wheels(5,807m)

個別ラップ表

Weather :Sunny
Track :Dry

No	30	Best Time	2'16.102	153.600 km/h
Name	DRAGON	Total Time	31'21.832	9 Laps
Team	B-MAX TEAM DRAGON	Average Lap Time	3'21.488	
Type		Today's Rank	36 / 46	
		Today's Top Time	2'10.812	159.811 km/h

Lap	Passing Time	Lap Time	Sec1	Sec2	Sec3	Sec4	km/h
			1'47.349	35.665	1'23.125	43.788	109.800
1.	4'29.927						
2.	7'57.693	3'27.766 (4)	49.810	39.124	1'10.873	47.959	101.549
3.	11'04.765	3'07.072 (3)	45.962	35.185	1'19.177	26.748	186.497
4.	13'28.814	2'24.049 (2)	37.503	23.633	55.010	27.903	178.537
5.	17'03.194	3'34.380 (5)	41.165	28.725	1'37.817	46.673	39.550
6.	20'49.857	3'46.663 (6)	44.707	44.579	1'43.134	34.243	132.489
7.	25'02.823	4'12.966 (8)	1'11.767	36.644	1'41.722	42.833	155.469
8.	29'05.730	4'02.907 (7)	54.244	37.299	1'33.664	57.700	54.934
9.	31'21.832	B 2'16.102 (1)	37.260	22.674	49.685	26.483	212.688



Full Course 4-Wheels(5,807m)

個別ラップ表

Weather :Sunny

Track :Dry

No	31	Best Time	2'12.052	158.310 km/h
Name	平安山 良馬/R.HENZAN	Total Time	31'07.277	9 Laps
Team	ATEAM Buzz Racing	Average Lap Time	3'22.578	
Type		Today's Rank	7 / 46	
		Today's Top Time	2'10.812	159.811 km/h

Lap	Passing Time	Lap Time	Sec1	Sec2	Sec3	Sec4	km/h
			1'20.569	34.832	1'26.420	44.831	79.782
1.	4'06.652		56.769	34.597	1'12.820	42.848	109.390
2.	7'33.686	3'27.034 (4)	52.538	32.950	1'26.026	26.013	178.174
3.	10'51.213	3'17.527 (3)	36.303	22.488	53.059	26.013	192.210
4.	13'09.076	2'17.863 (2)	40.435	33.306	1'40.273	41.289	63.331
5.	16'44.379	3'35.303 (5)	48.268	41.844	1'32.250	43.702	96.422
6.	20'30.443	3'46.064 (6)	40.103	34.503	1'38.935	1'00.163	52.442
7.	24'40.186	4'09.743 (7)	1'01.438	34.503	1'38.935	1'00.163	52.442
8.	28'55.225	4'15.039 (8)	36.348	22.096	48.925	24.683	223.511
9.	31'07.277	B 2'12.052 (1)					



Full Course 4-Wheels(5,807m)

個別ラップ表

Weather :Sunny

Track :Dry

No	32	Best Time	2'13.707	156.351 km/h
Name	井本 大雅/T.IMOTO	Total Time	31'13.224	9 Laps
Team	ATEAM Buzz Racing	Average Lap Time	3'22.078	
Type		Today's Rank	23 / 46	
		Today's Top Time	2'10.812	159.811 km/h

Lap	Passing Time	Lap Time	Sec1	Sec2	Sec3	Sec4	km/h
			1'32.153	34.807	1'25.805	43.830	100.503
1.	4'16.595						
2.	7'43.270	3'26.675 (4)	54.554	36.046	1'11.711	44.364	116.344
3.	10'57.140	3'13.870 (3)	51.195	33.190	1'23.563	25.922	183.000
4.	13'17.784	2'20.644 (2)	36.311	22.098	55.531	26.704	182.241
5.	16'53.356	3'35.572 (5)	40.223	31.953	1'38.979	44.417	41.769
6.	20'39.201	3'45.845 (6)	45.972	44.242	1'37.327	38.304	145.190
7.	24'50.034	4'10.833 (8)	1'10.866	38.401	1'36.278	45.288	112.905
8.	28'59.517	4'09.483 (7)	59.090	34.588	1'38.354	57.451	60.496
9.	31'13.224	B 2'13.707 (1)	37.513	22.511	48.946	24.737	215.294

2023 FIA-F4 選手権 第3戦&第4戦

FIA-F4 第3戦 決勝

2023 / 6 / 3 :


 SUZUKA CIRCUIT
 Full Course 4-Wheels(5,807m)

個別ラップ表

Weather :Sunny

Track :Dry

No	34	Best Time	2'12.168	158.171 km/h
Name	清水 啓伸/H.SHIMIZU	Total Time	31'07.617	9 Laps
Team	Drago CORSE F110	Average Lap Time	3'22.471	
Type		Today's Rank	10 / 46	
		Today's Top Time	2'10.812	159.811 km/h

Lap	Passing Time	Lap Time	Sec1	Sec2	Sec3	Sec4	km/h
			1'21.550	35.341	1'26.098	44.859	83.578
1.	4'07.848						
2.	7'34.881	3'27.033 (4)	56.316	34.701	1'13.071	42.945	104.323
3.	10'51.888	3'17.007 (3)	52.108	33.192	1'25.545	26.162	180.000
4.	13'10.560	2'18.672 (2)	36.313	22.159	53.666	26.534	192.210
5.	16'45.730	3'35.170 (5)	39.997	33.304	1'39.644	42.225	63.013
6.	20'31.503	3'45.773 (6)	47.659	42.326	1'32.593	43.195	106.215
7.	24'41.430	4'09.927 (7)	1'09.993	39.537	1'35.365	45.032	115.884
8.	28'55.449	4'14.019 (8)	1'00.944	34.438	1'39.191	59.446	55.107
9.	31'07.617	B 2'12.168 (1)	36.774	21.978	48.825	24.591	220.150



Full Course 4-Wheels(5,807m)

個別ラップ表

Weather :Sunny

Track :Dry

No	35	Best Time	3'24.237	102.358 km/h
Name	中村 仁/J.NAKAMURA	Total Time	10'48.361	3 Laps
Team	TGR-DC RS トムススピリット F4	Average Lap Time	3'25.062	
Type		Today's Rank	45 / 46	
		Today's Top Time	2'10.812	159.811 km/h

Lap	Passing Time	Lap Time	Sec1	Sec2	Sec3	Sec4	km/h
			1'12.141	35.539	1'26.955	43.601	68.252
1.	3'58.236						
		3'25.888 (2)	59.281	34.594	1'13.013	39.000	121.326
2.	7'24.124						
		B 3'24.237 (1)	56.324	33.182	1'29.214	25.517	175.329
3.	10'48.361						



Full Course 4-Wheels(5,807m)

個別ラップ表

Weather :Sunny

Track :Dry

No	36	Best Time	2'10.812	159.811 km/h
Name	小林 利徳斗/R.KOBAYASHI	Total Time	31'02.845	9 Laps
Team	TGR-DC RS トムススピリット F4	Average Lap Time	3'23.332	
Type		Today's Rank	1 / 46	
		Today's Top Time	2'10.812	159.811 km/h

Lap	Passing Time	Lap Time	Sec1	Sec2	Sec3	Sec4	km/h
			1'07.150	37.989	1'27.491	43.554	95.686
1.	3'56.184						
2.	7'22.574	3'26.390 (4)	59.231	35.417	1'12.746	38.996	113.488
3.	10'47.465	3'24.891 (3)	56.424	33.502	1'29.581	25.384	172.913
4.	12'59.993	2'12.528 (2)	35.935	21.514	49.308	25.771	215.294
5.	16'37.074	3'37.081 (5)	44.984	32.430	1'41.224	38.443	60.041
6.	20'23.617	3'46.543 (6)	50.032	40.102	1'31.028	45.381	93.846
7.	24'32.757	4'09.140 (7)	1'09.950	39.465	1'33.729	45.996	96.954
8.	28'52.033	4'19.276 (8)	1'02.533	34.711	1'40.728	1'01.304	52.725
9.	31'02.845	B 2'10.812 (1)	36.254	21.682	48.846	24.030	217.965



Full Course 4-Wheels(5,807m)

個別ラップ表

Weather :Sunny

Track :Dry

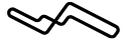
No	37	Best Time	2'12.009	158.362 km/h
Name	佐野 雄城/Y.SANO	Total Time	31'06.647	9 Laps
Team	TGR-DC RS フィールド F4	Average Lap Time	3'22.562	
Type		Today's Rank	6 / 46	
		Today's Top Time	2'10.812	159.811 km/h

Lap	Passing Time	Lap Time	Sec1	Sec2	Sec3	Sec4	km/h
			1'19.372	35.139	1'26.493	45.141	76.850
1.	4'06.145						
2.	7'32.616	3'26.471 (4)	56.938	34.327	1'12.860	42.346	114.674
3.	10'50.925	3'18.309 (3)	53.155	32.884	1'26.306	25.964	175.680
4.	13'08.148	2'17.223 (2)	36.480	22.249	52.238	26.256	205.714
5.	16'43.918	3'35.770 (5)	40.785	33.146	1'40.330	41.509	65.749
6.	20'29.626	3'45.708 (6)	48.379	41.187	1'32.515	43.627	102.857
7.	24'39.603	4'09.977 (7)	1'09.923	39.991	1'34.718	45.345	122.000
8.	28'54.638	4'15.035 (8)	1'01.472	34.577	1'38.925	1'00.061	51.308
9.	31'06.647	B 2'12.009 (1)	36.634	22.085	48.953	24.337	220.150

2023 FIA-F4 選手権 第3戦&第4戦

FIA-F4 第3戦 決勝

2023 / 6 / 3 :


 SUZUKA CIRCUIT
 Full Course 4-Wheels(5,807m)

個別ラップ表

Weather :Sunny

Track :Dry

No	38	Best Time	2'12.902	157.298 km/h
Name	奥本 隼士/S.OKUMOTO	Total Time	31'06.854	9 Laps
Team	TGR-DC RS フィールド F4	Average Lap Time	3'22.905	
Type		Today's Rank	19 / 46	
		Today's Top Time	2'10.812	159.811 km/h

Lap	Passing Time	Lap Time	Sec1	Sec2	Sec3	Sec4	km/h
			1'16.312	35.243	1'27.517	44.539	72.475
1.	4'03.611						
2.	7'29.564	3'25.953 (4)	57.408	34.824	1'12.390	41.331	117.120
3.	10'50.335	3'20.771 (3)	54.568	33.262	1'26.686	26.255	175.680
4.	13'06.882	2'16.547 (2)	36.754	22.042	51.917	25.834	205.234
5.	16'42.809	3'35.927 (5)	41.562	33.107	1'40.470	40.788	67.414
6.	20'28.899	3'46.090 (6)	48.822	41.075	1'32.270	43.923	107.253
7.	24'38.916	4'10.017 (7)	1'09.683	40.189	1'34.212	45.933	124.950
8.	28'53.952	4'15.036 (8)	1'01.412	34.659	1'38.870	1'00.095	52.948
9.	31'06.854	B 2'12.902 (1)	37.030	22.068	49.462	24.342	219.600



Full Course 4-Wheels(5,807m)

個別ラップ表

Weather :Sunny

Track :Dry

No	41	Best Time	2'20.225	149.083 km/h
Name	青合 正博/M.AOAI	Total Time	31'34.352	9 Laps
Team	Racing TEAM HERO'S	Average Lap Time	3'21.610	
Type		Today's Rank	41 / 46	
		Today's Top Time	2'10.812	159.811 km/h

Lap	Passing Time	Lap Time	Sec1	Sec2	Sec3	Sec4	km/h
			2'02.923	36.364	1'19.125	43.057	128.987
1.	4'41.469						
2.	8'10.600	3'29.131 (4)	49.554	40.283	1'08.213	51.081	113.196
3.	11'13.021	3'02.421 (3)	48.279	32.399	1'13.389	28.354	173.254
4.	13'39.528	2'26.507 (2)	39.099	26.079	54.052	27.277	192.210
5.	17'14.373	3'34.845 (5)	39.108	28.013	1'41.861	45.863	34.447
6.	21'03.442	3'49.069 (6)	41.572	46.342	1'51.525	29.630	119.673
7.	25'13.475	4'10.033 (8)	1'08.810	36.092	1'46.187	38.944	156.578
8.	29'14.127	4'00.652 (7)	52.628	37.751	1'32.182	58.091	49.796
9.	31'34.352	B 2'20.225 (1)	38.686	23.274	50.879	27.386	213.204



Full Course 4-Wheels(5,807m)

個別ラップ表

Weather :Sunny

Track :Dry

No	44	Best Time	2'16.226	153.460 km/h
Name	今田 信宏/N.IMADA	Total Time	31'31.647	9 Laps
Team	JMS RACING with B-MAX	Average Lap Time	3'20.753	
Type		Today's Rank	37 / 46	
		Today's Top Time	2'10.812	159.811 km/h

Lap	Passing Time	Lap Time	Sec1	Sec2	Sec3	Sec4	km/h
			2'05.325	37.725	1'18.422	44.144	111.614
1.	4'45.616						
2.	8'13.765	3'28.149 (4)	48.905	40.394	1'07.847	51.003	108.983
3.	11'15.106	3'01.341 (3)	49.890	30.475	1'12.157	28.819	178.900
4.	13'42.208	2'27.102 (2)	38.942	25.866	54.552	27.742	209.143
5.	17'16.800	3'34.592 (5)	38.624	27.294	1'44.135	44.539	34.033
6.	21'07.700	3'50.900 (6)	42.625	45.095	1'53.704	29.476	118.223
7.	25'15.419	4'07.719 (8)	1'06.637	36.137	1'47.082	37.863	142.829
8.	29'15.421	4'00.002 (7)	52.724	37.463	1'31.778	58.037	42.954
9.	31'31.647	B 2'16.226 (1)	37.754	23.118	49.911	25.443	215.294



Full Course 4-Wheels(5,807m)

個別ラップ表

Weather :Sunny

Track :Dry

No	45	Best Time	2'12.138	158.207 km/h
Name	大宮 賢人/K.OMIYA	Total Time	31'05.865	9 Laps
Team	PONOS F110	Average Lap Time	3'22.550	
Type		Today's Rank	9 / 46	
		Today's Top Time	2'10.812	159.811 km/h

Lap	Passing Time	Lap Time	Sec1	Sec2	Sec3	Sec4	km/h
			1'18.384	34.936	1'27.009	45.136	72.475
1.	4'05.465						
2.	7'31.669	3'26.204 (4)	56.232	35.258	1'12.752	41.962	114.824
3.	10'50.505	3'18.836 (3)	53.317	32.961	1'26.883	25.675	174.632
4.	13'05.859	2'15.354 (2)	36.086	21.848	51.820	25.600	212.174
5.	16'42.387	3'36.528 (5)	42.083	32.884	1'40.562	40.999	66.445
6.	20'28.274	3'45.887 (6)	48.792	40.827	1'31.965	44.303	99.818
7.	24'38.156	4'09.882 (7)	1'09.778	40.119	1'33.305	46.680	135.138
8.	28'53.727	4'15.571 (8)	1'01.646	34.552	1'39.028	1'00.345	52.757
9.	31'05.865	B 2'12.138 (1)	36.942	21.928	49.267	24.001	214.768



Full Course 4-Wheels(5,807m)

個別ラップ表

Weather :Sunny

Track :Dry

No	46	Best Time	2'11.844	158.560 km/h
Name	徳升 広平/K.TOKUMASU	Total Time	31'09.199	9 Laps
Team	フジタ薬局アポロ電工M.T	Average Lap Time	3'22.200	
Type		Today's Rank	4 / 46	
		Today's Top Time	2'10.812	159.811 km/h

Lap	Passing Time	Lap Time	Sec1	Sec2	Sec3	Sec4	km/h
			1'25.395	35.135	1'26.124	44.938	93.947
1.	4'11.592		55.105	34.973	1'12.882	43.587	99.367
2.	7'38.139	3'26.547 (4)	51.871	32.971	1'24.463	26.001	181.863
3.	10'53.445	3'15.306 (3)	36.126	22.425	55.001	26.641	195.200
4.	13'13.638	2'20.193 (2)	39.550	32.850	1'39.395	43.545	57.113
5.	16'48.978	3'35.340 (5)	46.872	43.003	1'34.515	41.519	125.845
6.	20'34.887	3'45.909 (6)	1'10.313	38.878	1'35.682	45.529	103.585
7.	24'45.289	4'10.402 (7)	59.751	34.650	1'38.515	59.150	55.107
8.	28'57.355	4'12.066 (8)	36.326	22.154	49.155	24.209	217.965
9.	31'09.199	B 2'11.844 (1)					



Full Course 4-Wheels(5,807m)

個別ラップ表

Weather :Sunny

Track :Dry

No	48	Best Time	2'14.602	155.311 km/h
Name	堀尾 風允/F.HORIO	Total Time	31'16.737	9 Laps
Team	MOST-HM Racing F4	Average Lap Time	3'21.935	
Type		Today's Rank	27 / 46	
		Today's Top Time	2'10.812	159.811 km/h

Lap	Passing Time	Lap Time	Sec1	Sec2	Sec3	Sec4	km/h
			1'37.074	36.038	1'24.733	43.411	121.159
1.	4'21.256						
2.	7'48.715	3'27.459 (4)	52.700	38.422	1'11.536	44.801	115.125
3.	11'00.721	3'12.006 (3)	49.023	34.036	1'22.404	26.543	179.632
4.	13'22.567	2'21.846 (2)	37.572	23.343	53.299	27.632	163.271
5.	16'58.961	3'36.394 (5)	39.537	31.381	1'38.674	46.802	37.363
6.	20'44.640	3'45.679 (6)	43.775	45.088	1'40.570	36.246	129.749
7.	24'56.428	4'11.788 (8)	1'11.297	37.252	1'39.333	43.906	137.680
8.	29'02.135	4'05.707 (7)	56.193	36.041	1'36.246	57.227	59.152
9.	31'16.737	B 2'14.602 (1)	37.271	23.047	49.557	24.727	215.294



Full Course 4-Wheels(5,807m)

個別ラップ表

Weather :Sunny

Track :Dry

No	49	Best Time	2'16.791	152.826 km/h
Name	大川 文誠/B.OKAWA	Total Time	31'24.544	9 Laps
Team	私立うらめし学園withイーグルスポーツ	Average Lap Time	3'21.452	
Type		Today's Rank	39 / 46	
		Today's Top Time	2'10.812	159.811 km/h

Lap	Passing Time	Lap Time	Sec1	Sec2	Sec3	Sec4	km/h
			1'51.283	37.136	1'21.190	43.315	135.975
1.	4'32.924						
2.	8'01.827	3'28.903 (4)	49.314	39.970	1'10.466	49.153	98.697
3.	11'06.905	3'05.078 (3)	44.536	35.104	1'18.835	26.603	187.692
4.	13'31.409	2'24.504 (2)	37.378	23.404	55.943	27.779	209.143
5.	17'06.074	3'34.665 (5)	40.942	27.818	1'39.336	46.569	41.650
6.	20'53.258	3'47.184 (6)	44.198	45.330	1'44.287	33.369	118.543
7.	25'05.084	4'11.826 (8)	1'11.219	36.562	1'42.566	41.479	139.208
8.	29'07.753	4'02.669 (7)	54.593	37.315	1'32.768	57.993	53.528
9.	31'24.544	B 2'16.791 (1)	39.034	22.684	49.548	25.525	213.204



SUZUKA CIRCUIT
Full Course 4-Wheels(5,807m)

個別ラップ表

Weather :Sunny

Track :Dry

No	55	Best Time	2'14.807	155.075 km/h
Name	KENTARO	Total Time	31'25.177	9 Laps
Team	Baum Field F4	Average Lap Time	3'21.023	
Type		Today's Rank	28 / 46	
		Today's Top Time	2'10.812	159.811 km/h

Lap	Passing Time	Lap Time	Sec1	Sec2	Sec3	Sec4	km/h
			1'57.027	35.836	1'21.726	42.400	126.753
1.	4'36.989						
2.	8'05.923	3'28.934 (4)	48.706	40.904	1'09.136	50.188	103.099
3.	11'09.231	3'03.308 (3)	45.981	33.715	1'16.660	26.952	182.241
4.	13'34.379	2'25.148 (2)	37.826	23.314	57.099	26.909	208.646
5.	17'09.665	3'35.286 (5)	40.973	28.345	1'39.662	46.306	35.192
6.	20'57.403	3'47.738 (6)	43.545	45.831	1'47.592	30.770	127.674
7.	25'08.912	4'11.509 (8)	1'10.481	37.011	1'43.857	40.160	162.667
8.	29'10.370	4'01.458 (7)	53.672	38.295	1'31.698	57.793	54.763
9.	31'25.177	B 2'14.807 (1)	37.278	22.720	49.816	24.993	211.663



SUZUKA CIRCUIT
Full Course 4-Wheels(5,807m)

個別ラップ表

Weather :Sunny
Track :Dry

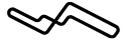
No	62	Best Time	2'12.780	157.442 km/h
Name	佐藤 樹 / SATO	Total Time	31'05.636	9 Laps
Team	HELM MOTORSPORTS F110	Average Lap Time	3'23.529	
Type		Today's Rank	18 / 46	
		Today's Top Time	2'10.812	159.811 km/h

Lap	Passing Time	Lap Time	Sec1	Sec2	Sec3	Sec4	km/h
			1'10.047	36.267	1'27.549	43.541	97.817
1.	3'57.404						
2.	7'23.563	3'26.159 (4)	59.410	34.720	1'12.919	39.110	104.821
3.	10'48.295	3'24.732 (3)	56.252	33.230	1'29.524	25.726	170.895
4.	13'02.706	2'14.411 (2)	36.156	21.888	50.388	25.979	205.714
5.	16'39.304	3'36.598 (5)	43.331	32.369	1'41.308	39.590	60.663
6.	20'25.075	3'45.771 (6)	49.219	40.166	1'31.320	45.066	96.422
7.	24'34.148	4'09.073 (7)	1'10.046	39.846	1'33.601	45.580	99.030
8.	28'52.856	4'18.708 (8)	1'02.617	34.752	1'40.206	1'01.133	53.204
9.	31'05.636	B 2'12.780 (1)	37.211	21.828	49.341	24.400	211.663

2023 FIA-F4 選手権 第3戦&第4戦

FIA-F4 第3戦 決勝

2023 / 6 / 3 :


 SUZUKA CIRCUIT
 Full Course 4-Wheels(5,807m)

個別ラップ表

Weather :Sunny

Track :Dry

No	63	Best Time	2'13.958	156.058 km/h
Name	鳥羽 豊/Y.TORIBA	Total Time	31'28.438	9 Laps
Team	HELM MOTORSPORTS F110	Average Lap Time	3'20.318	
Type		Today's Rank	25 / 46	
		Today's Top Time	2'10.812	159.811 km/h

Lap	Passing Time	Lap Time	Sec1	Sec2	Sec3	Sec4	km/h
			2'06.230	37.562	1'18.424	43.673	111.190
1.	4'45.889						
2.	8'14.379	3'28.490 (4)	49.024	40.524	1'08.352	50.590	113.782
3.	11'15.277	3'00.898 (3)	49.651	30.501	1'12.033	28.713	181.488
4.	13'40.272	2'24.995 (2)	37.688	25.638	54.589	27.080	212.688
5.	17'15.474	3'35.202 (5)	38.908	28.130	1'42.490	45.674	33.210
6.	21'04.429	3'48.955 (6)	40.978	47.299	1'52.391	28.287	124.596
7.	25'14.566	4'10.137 (8)	1'08.536	36.493	1'45.805	39.303	156.021
8.	29'14.480	3'59.914 (7)	52.760	37.118	1'32.383	57.653	44.634
9.	31'28.438	B 2'13.958 (1)	37.316	22.759	49.382	24.501	212.174

2023 FIA-F4 選手権 第3戦&第4戦

FIA-F4 第3戦 決勝

2023 / 6 / 3 :

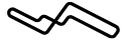

 SUZUKA CIRCUIT
 Full Course 4-Wheels(5,807m)

個別ラップ表

Weather :Sunny
Track :Dry

No	71	Best Time	2'15.426	154.366 km/h
Name	大山 正芳/M.OYAMA	Total Time	31'26.402	9 Laps
Team	ダイワ N通商 AKILAND F110	Average Lap Time	3'21.048	
Type		Today's Rank	31 / 46	
		Today's Top Time	2'10.812	159.811 km/h

Lap	Passing Time	Lap Time	Sec1	Sec2	Sec3	Sec4	km/h
			1'58.275	35.616	1'21.447	42.675	131.892
1.	4'38.013						
2.	8'07.262	3'29.249 (4)	49.631	39.730	1'08.605	51.283	101.432
3.	11'09.835	3'02.573 (3)	45.716	33.310	1'16.368	27.179	181.488
4.	13'34.815	2'24.980 (2)	37.579	23.828	57.363	26.210	210.144
5.	17'11.515	3'36.700 (5)	40.829	28.619	1'41.007	46.245	33.565
6.	20'59.123	3'47.608 (6)	42.126	46.444	1'49.405	29.633	124.950
7.	25'10.137	4'11.014 (8)	1'10.172	36.509	1'44.771	39.562	159.709
8.	29'10.976	4'00.839 (7)	52.947	38.466	1'31.625	57.801	48.909
9.	31'26.402	B 2'15.426 (1)	37.448	22.633	50.116	25.229	216.355



SUZUKA CIRCUIT
Full Course 4-Wheels(5,807m)

個別ラップ表

Weather :Sunny
Track :Dry

No	77	Best Time	2'12.565	157.698 km/h
Name	小松 響/H.KOMATSU	Total Time	31'09.034	9 Laps
Team	WARMTECH Skill Speed	Average Lap Time	3'22.403	
Type		Today's Rank	16 / 46	
		Today's Top Time	2'10.812	159.811 km/h

Lap	Passing Time	Lap Time	Sec1	Sec2	Sec3	Sec4	km/h
			1'23.402	35.090	1'26.211	45.106	86.713
1.	4'09.809						
2.	7'36.128	3'26.319 (4)	55.739	34.864	1'12.814	42.902	108.578
3.	10'52.603	3'16.475 (3)	52.379	32.997	1'25.314	25.785	179.632
4.	13'12.017	2'19.414 (2)	36.548	22.064	53.997	26.805	183.382
5.	16'47.108	3'35.091 (5)	39.883	32.961	1'39.620	42.627	60.747
6.	20'32.872	3'45.764 (6)	47.462	42.681	1'33.051	42.570	131.104
7.	24'42.767	4'09.895 (7)	1'10.200	39.425	1'35.501	44.769	107.253
8.	28'56.469	4'13.702 (8)	1'00.917	34.473	1'39.012	59.300	54.695
9.	31'09.034	B 2'12.565 (1)	36.784	21.895	49.148	24.738	217.426



SUZUKA CIRCUIT
Full Course 4-Wheels(5,807m)

個別ラップ表

Weather :Sunny

Track :Dry

No	78	Best Time	2'15.366	154.435 km/h
Name	小野 陽平/Y.ONO	Total Time	31'19.557	9 Laps
Team	Reversal Spirit	Average Lap Time	3'21.563	
Type		Today's Rank	30 / 46	
		Today's Top Time	2'10.812	159.811 km/h

Lap	Passing Time	Lap Time	Sec1	Sec2	Sec3	Sec4	km/h
			1'44.339	36.692	1'22.861	43.160	101.903
1.	4'27.052						
2.	7'54.455	3'27.403 (4)	50.823	38.456	1'11.285	46.839	91.595
3.	11'03.705	3'09.250 (3)	47.586	34.590	1'20.474	26.600	185.708
4.	13'26.460	2'22.755 (2)	37.297	22.666	55.193	27.599	190.957
5.	17'01.451	3'34.991 (5)	39.796	30.676	1'36.154	48.365	32.497
6.	20'47.702	3'46.251 (6)	44.974	44.382	1'42.259	34.636	132.090
7.	25'00.275	4'12.573 (8)	1'12.140	36.365	1'41.301	42.767	147.136
8.	29'04.191	4'03.916 (7)	55.227	36.013	1'34.704	57.972	51.040
9.	31'19.557	B 2'15.366 (1)	36.979	22.776	49.799	25.812	218.507



Full Course 4-Wheels(5,807m)

個別ラップ表

Weather :Sunny

Track :Dry

No	80	Best Time	2'13.683	156.379 km/h
Name	野澤 勇翔/Y.NOZAWA	Total Time	31'13.890	9 Laps
Team	OTG DL F4CHALLENGE	Average Lap Time	3'22.034	
Type		Today's Rank	22 / 46	
		Today's Top Time	2'10.812	159.811 km/h

Lap	Passing Time	Lap Time	Sec1	Sec2	Sec3	Sec4	km/h
			1'32.887	35.116	1'25.634	43.981	110.630
1.	4'17.618						
2.	7'44.786	3'27.168 (4)	54.080	36.272	1'12.442	44.374	111.472
3.	10'57.788	3'13.002 (3)	50.639	33.167	1'23.698	25.498	182.241
4.	13'19.346	2'21.558 (2)	36.439	22.085	56.192	26.842	175.680
5.	16'55.104	3'35.758 (5)	39.976	31.606	1'39.374	44.802	43.186
6.	20'40.692	3'45.588 (6)	45.084	44.497	1'37.845	38.162	136.822
7.	24'51.246	4'10.554 (8)	1'10.945	37.939	1'37.149	44.521	134.931
8.	29'00.207	4'08.961 (7)	58.910	34.926	1'37.929	57.196	60.663
9.	31'13.890	B 2'13.683 (1)	37.295	22.419	49.161	24.808	217.965



Full Course 4-Wheels(5,807m)

個別ラップ表

Weather :Sunny

Track :Dry

No	81	Best Time	2'15.430	154.362 km/h
Name	卜部 和久/K.URABE	Total Time	29'47.618	8 Laps
Team	BJ Racing F110	Average Lap Time	3'40.743	
Type		Today's Rank	32 / 46	
		Today's Top Time	2'10.812	159.811 km/h

Lap	Passing Time	Lap Time	Sec1	Sec2	Sec3	Sec4	km/h
			1'15.386	35.403	1'27.505	44.120	80.661
1.	4'02.414						
2.	7'27.963	3'25.549 (3)	57.938	34.917	1'12.124	40.570	108.713
3.	10'49.662	3'21.699 (2)	55.466	33.167	1'27.211	25.855	176.032
4.	13'05.092	B 2'15.430 (1)	36.335	22.071	51.060	25.964	210.144
5.	16'41.865	3'36.773 (4)	42.412	32.882	1'40.599	40.880	64.683
6.	20'27.558	3'45.693 (5)	48.648	40.940	1'31.438	44.667	97.061
7.	24'37.173	4'09.615 (6)	1'09.554	40.188	1'33.426	46.447	130.133
8.	29'47.618 Pit	5'10.445 (7)	1'01.737	34.877	2'06.527	1'27.304	26.699

2023 FIA-F4 選手権 第3戦&第4戦

FIA-F4 第3戦 決勝

2023 / 6 / 3 :


 SUZUKA CIRCUIT
 Full Course 4-Wheels(5,807m)

個別ラップ表

Weather :Sunny

Track :Dry

No	86	Best Time	2'23.882	145.294 km/h
Name	大阪 八郎/H.OSAKA	Total Time	31'53.819	9 Laps
Team	Dr.Dry F110	Average Lap Time	3'25.682	
Type		Today's Rank	44 / 46	
		Today's Top Time	2'10.812	159.811 km/h

Lap	Passing Time	Lap Time	Sec1	Sec2	Sec3	Sec4	km/h
			1'45.769	36.137	1'23.361	43.090	123.371
1.	4'28.357						
		3'27.878 (4)	50.649	38.863	1'10.814	47.552	103.707
2.	7'56.235						
		3'08.209 (3)	46.756	34.912	1'19.743	26.798	184.926
3.	11'04.444						
		B 2'23.882 (1)	37.552	23.109	55.297	27.924	184.926
4.	13'28.326						
		3'34.259 (5)	40.796	28.685	1'36.416	48.362	29.280
5.	17'02.585						
		3'46.120 (6)	44.481	44.336	1'43.108	34.195	130.133
6.	20'48.705						
		4'12.359 (8)	1'12.014	36.356	1'41.350	42.639	150.411
7.	25'01.064						
		4'04.253 (7)	55.071	36.400	1'34.576	58.206	52.317
8.	29'05.317						
		2'48.502 (2)	37.103	22.516	49.700	59.183	215.823
9.	31'53.819						



SUZUKA CIRCUIT
Full Course 4-Wheels(5,807m)

個別ラップ表

Weather :Sunny
Track :Dry

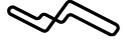
No	87	Best Time	2'12.386	157.911 km/h
Name	下野 璃央/R.SHIMONO	Total Time	31'11.188	9 Laps
Team	Dr.Dry F110	Average Lap Time	3'22.171	
Type		Today's Rank	14 / 46	
		Today's Top Time	2'10.812	159.811 km/h

Lap	Passing Time	Lap Time	Sec1	Sec2	Sec3	Sec4	km/h
			1'28.487	34.955	1'25.536	44.839	101.549
1.	4'13.817						
2.	7'41.080	3'27.263 (4)	54.887	36.086	1'11.826	44.464	115.884
3.	10'55.264	3'14.184 (3)	50.872	33.613	1'24.010	25.689	180.370
4.	13'15.909	2'20.645 (2)	36.119	22.124	55.591	26.811	200.091
5.	16'50.689	3'34.780 (5)	40.879	31.452	1'38.657	43.792	54.525
6.	20'37.103	3'46.414 (6)	47.071	43.187	1'35.927	40.229	132.489
7.	24'47.554	4'10.451 (7)	1'10.351	38.950	1'36.049	45.101	97.384
8.	28'58.802	4'11.248 (8)	59.740	34.662	1'38.090	58.756	59.472
9.	31'11.188	B 2'12.386 (1)	36.757	21.946	49.230	24.453	214.768

2023 FIA-F4 選手権 第3戦&第4戦

FIA-F4 第3戦 決勝

2023 / 6 / 3 :


 SUZUKA CIRCUIT
 Full Course 4-Wheels(5,807m)

個別ラップ表

Weather :Sunny

Track :Dry

No	88	Best Time	2'11.939	158.446 km/h
Name	荒川 麟/R.ARAKAWA	Total Time	31'04.865	9 Laps
Team	Dr.Dry F110	Average Lap Time	3'23.086	
Type		Today's Rank	5 / 46	
		Today's Top Time	2'10.812	159.811 km/h

Lap	Passing Time	Lap Time	Sec1	Sec2	Sec3	Sec4	km/h
			1'13.296	35.624	1'28.165	43.091	76.850
1.	4'00.176						
2.	7'25.798	3'25.622 (4)	59.170	34.509	1'12.457	39.486	107.384
3.	10'48.848	3'23.050 (3)	55.773	33.188	1'28.262	25.827	173.941
4.	13'03.223	2'14.375 (2)	36.115	21.933	50.535	25.792	213.204
5.	16'40.528	3'37.305 (5)	43.387	32.383	1'40.998	40.537	61.127
6.	20'26.315	3'45.787 (6)	48.988	40.156	1'31.695	44.948	90.838
7.	24'35.444	4'09.129 (7)	1'09.566	39.793	1'33.461	46.309	104.821
8.	28'52.926	4'17.482 (8)	1'02.199	34.569	1'39.832	1'00.882	54.155
9.	31'04.865	B 2'11.939 (1)	36.353	21.773	49.004	24.809	215.294



Full Course 4-Wheels(5,807m)

個別ラップ表

Weather :Sunny

Track :Dry

No	96	Best Time	2'14.367	155.583 km/h
Name	齋藤 真紀雄/M.SAITO	Total Time	31'18.201	9 Laps
Team	CSマーケティングAKILANDF110	Average Lap Time	3'21.629	
Type		Today's Rank	26 / 46	
		Today's Top Time	2'10.812	159.811 km/h

Lap	Passing Time	Lap Time	Sec1	Sec2	Sec3	Sec4	km/h
			1'42.138	36.871	1'22.720	43.436	120.494
1.	4'25.165						
2.	7'52.865	3'27.700 (4)	51.093	38.715	1'10.817	47.075	100.619
3.	11'03.481	3'10.616 (3)	47.129	34.754	1'21.219	27.514	182.620
4.	13'26.136	2'22.655 (2)	37.332	22.559	54.872	27.892	190.130
5.	17'01.089	3'34.953 (5)	39.846	30.484	1'36.813	47.810	34.393
6.	20'47.144	3'46.055 (6)	44.417	44.675	1'41.834	35.129	126.753
7.	24'59.116	4'11.972 (8)	1'11.903	36.597	1'40.317	43.155	144.236
8.	29'03.834	4'04.718 (7)	55.548	36.288	1'35.047	57.835	55.949
9.	31'18.201	B 2'14.367 (1)	37.076	22.686	49.780	24.825	214.244



Full Course 4-Wheels(5,807m)

個別ラップ表

Weather :Sunny

Track :Dry

No	97	Best Time	2'12.650	157.597 km/h
Name	辻本 始温/S.TSUJIMOTO	Total Time	31'11.609	9 Laps
Team	BJ Racing F110	Average Lap Time	3'22.136	
Type		Today's Rank	17 / 46	
		Today's Top Time	2'10.812	159.811 km/h

Lap	Passing Time	Lap Time	Sec1	Sec2	Sec3	Sec4	km/h
			1'29.200	34.893	1'25.553	44.870	107.779
1.	4'14.516						
2.	7'41.612	3'27.096 (4)	54.643	36.340	1'11.803	44.310	128.609
3.	10'55.942	3'14.330 (3)	50.818	33.622	1'24.324	25.566	181.488
4.	13'16.606	2'20.664 (2)	36.169	21.959	55.670	26.866	187.292
5.	16'51.640	3'35.034 (5)	40.499	31.598	1'38.840	44.097	55.280
6.	20'37.809	3'46.169 (6)	46.607	43.403	1'36.063	40.096	136.398
7.	24'48.217	4'10.408 (7)	1'10.182	39.022	1'36.006	45.198	101.432
8.	28'58.959	4'10.742 (8)	59.599	34.577	1'38.319	58.247	59.512
9.	31'11.609	B 2'12.650 (1)	37.490	22.041	48.866	24.253	217.426



Full Course 4-Wheels(5,807m)

個別ラップ表

Weather :Sunny

Track :Dry

No	98	Best Time	2'12.409	157.884 km/h
Name	三島 優輝/Y.MISHIMA	Total Time	31'10.320	9 Laps
Team	BJ Racing F110	Average Lap Time	3'22.223	
Type		Today's Rank	15 / 46	
		Today's Top Time	2'10.812	159.811 km/h

Lap	Passing Time	Lap Time	Sec1	Sec2	Sec3	Sec4	km/h
			1'27.004	35.051	1'25.510	44.968	90.000
1.	4'12.533						
2.	7'39.634	3'27.101 (4)	54.980	35.653	1'12.148	44.320	94.350
3.	10'54.033	3'14.399 (3)	51.265	33.541	1'23.968	25.625	181.863
4.	13'14.918	2'20.885 (2)	36.426	22.350	55.185	26.924	200.091
5.	16'49.499	3'34.581 (5)	39.992	31.931	1'39.014	43.644	57.188
6.	20'35.733	3'46.234 (6)	46.964	43.190	1'35.334	40.746	130.909
7.	24'46.268	4'10.535 (7)	1'10.321	39.030	1'35.786	45.398	99.932
8.	28'57.911	4'11.643 (8)	59.795	34.690	1'37.800	59.358	55.665
9.	31'10.320	B 2'12.409 (1)	36.607	22.145	48.999	24.658	217.965